TRNAVSKÁ UNIVERZITA V TRNAVE PEDAGOGICKÁ FAKULTA



PHONETICS AND PHONOLOGY A PRACTICAL INTRODUCTION TO PRONUNCIATION AND TRANSCRIPTION

Učebné texty

Hana Vančová

Trnava 2016

Phonetics and Phonology. A Practical Introduction to Pronunciation and Transcription Učebné texty

© Mgr. Hana Vančová, Phd.

Recenzenti: doc. PhDr. Jana Bérešová, PhD.

PaedDr. Dagmar Rusková, PhD.

Jazyková korektúra: James Overton-Fox

Vydal: Pedagogická fakulta Trnavskej univerzity v Trnave

Vydanie: prvé

Náklad: elektronické vydanie

Trnava 2016

ISBN 978-80-568-0009-6

Contents

INTRODUCTION	5
1 Phonetics and Phonology – Key Concepts	6
2 Physiological Aspects of Pronunciation – Articulation	10
SEGMENTAL PHONOLOGY	12
3 Vowels	12
/ɪ/ and /i:/	12
/æ/ and /e/	14
/ʊ/ and /u:/	15
/p/ and /ɔ:/	16
/ʌ/ and /ɑ:/	17
/3:/	18
/ə/	19
4 Diphthongs and Triphthongs	21
/ɪə/ and /eə/	21
/eɪ/ - /aɪ/ and /ɔɪ/	22
/eʊ/ and /aʊ/	23
5 Consonants	25
Plosives	27
/p/ and /b/	27
/t/ and /d/	28
/k/ and /g/	29
Fricatives	30
/s/ and /z/	30
/ʃ/ and /ʒ/	31
/f/ and /v/	32

/θ/	32
/ð/	33
/h/	34
Affricates	35
/tʃ/ and /dʒ/	35
Semivowels	36
/w/ - /v/	36
/ j /	37
Nasals	38
/m/ and /n/	38
/ŋ/	39
Approximants	40
/1/	40
/r/	41
SUPRASEGMENTAL PHONOLOGY	43
6 Syllable	43
7 Stress	46
9 Intonation	59
10 Rhythm	67
11 Other Aspects of Connected Speech	68
Assimilation	68
Elision	69
Linking	69
Conclusions and Recommendations	
KEY TO THE EXERCISES	
References	
Appendices	
	

INTRODUCTION

Dear students,

The material you are about to read was written, because the acoustic aspect of the language is not only essential for verbal communication, but it is also studied by the linguistic disciplines phonetics and phonology. The study of pronunciation in its essence is not only theoretical, but the correct use of speech sounds helps the speaker express their personality and identity. Besides academic texts, in his play *Pygmalion* G. B. Shaw tried to prove, that pronunciation and the way of speaking in real life can reveal the background of speakers and influence the overall impression the speakers make.

The acoustic aspect of speech has been analysed for a very long time, starting in India in the 4th century BC, growing again after the development of technical devices in the 18th century. These days, the study of speech sounds heavily relies on technology, both in research and training. Since pronunciation is strongly dependent on the physiological possibilities of articulating organs, both disciplines – phonetic and phonology – are primarily descriptive, although each theoretician tries to discover crucial principles governing pronunciation.

In the 20th century, Peter Roach reviewed the theory and published the *English Phonetics and Phonology*, which is the basis for this study material. All definitions, classifications and descriptions of terminology in this study material primarily reflect this academic work. Peter Roach uses the term BBC English, which he views as a modern pronunciation model for learners of English, as BBC which is a broadcaster available for observation and analysis for everyone, anywhere in the world.

The study material consists of ten chapters providing a brief theoretical input on the following exercises to help you understand primary pronunciation problems for students. The examples used in the theoretical part aim at being original. Most attention was devoted to the phonemes unusual for our vocalic inventory (primarily vowels and diphthongs); less attention was paid to the phonemes known to the Slovak learners of English. There are exercises for all phonemes based on the so-called minimal pairs comparison (a practical demonstration of change in word meaning by changing one phoneme) preceded by the video instruction of a BBC pronunciation expert, that you should watch and follow. The exercises are similar to the ones in existing pronunciation practice materials. To check your answers, a key is provided at the end of the publication, or you should consult your answers with phonetic transcription from available dictionaries.

The conclusive part of this material contains several useful tips for online practice materials.

I wish you a very interesting read.

Hana Vančová

1 Phonetics and Phonology – Key Concepts

Humans communicate, share ideas and opinions, in two primary modes – written and spoken. The spoken mode (speech) usually comes first and people have to familiarize themselves with the sounds that help them share their ideas – the sounds carrying meaning. Some sounds have the ability to carry meaning, construct new meanings (to form words) when they are combined, and distinguish one word from another semantically when one sound is substituted for another (e. g. pen - pin). These sounds are called **phonemes** (Roach 2009). Phonemes are the smallest acoustic units carrying the meaning. We distinguish two basic types of phonemes - vowels and consonants (see Chapters 3 and 5). Every language has a unique set of phonemes (vocalic inventory). Every language can change or carry meaning. English has more than 40 sounds with the distinctive function. Some of those sounds are shared across most European languages; some of them are used specifically in English. These individual sounds (segments) are studied by the linguistic discipline called **phonology** (Roach 2009). It is divided into two sub-branches. Segmental phonology studies individual phonemes. Other qualities of sounds, which can be observed on longer sequences than one phoneme, are studied by suprasegmental phonology. The pronunciation features observable in higher units are called **suprasegmental features** (stress, intonation, rhythm).

Phonemes are viewed as ideal sounds, pronounced in ideal conditions, primarily in isolation. When the sounds are combined, their quality can change depending on their environment without influence on the meaning of words. The sounds made in connected speech that do not change the meaning of words cannot be viewed as phonemes. The sounds which are just positional variants of phonemes (as their quality depends on their acoustic environment and their pronunciation is influenced by the previous or following sound) are called **allophones** (Roach 2009) and are studied by **phonetics**. Phonetics deals with speech sounds in terms of their production (articulatory phonetics) or perception (auditory phonetics) or transmission of sounds as sound waves in the atmosphere (acoustic phonetics).

There are two main speech variations distinguished in standard languages – dialect and accent. The word **dialect** refers to the variation of a standard language concerning not only pronunciation, but also grammar and vocabulary. The word **accent** can refer to two phenomena in phonology – either a word used for word stress, or for the purposes of this course, the word accent refers purely to variation in pronunciation, which may be social or geographical (Roach 2009).

A model of pronunciation is necessary in order to achieve comprehensible pronunciation for successful communication. There are several "standard" English pronunciation models, primarily distinguishable from each other due to the regional or social varieties of speakers. The phonemes and suprasegmental features analysed in this practice material are specific to the *BBC accent*, serving as the model pronunciation of this course. The term **BBC pronunciation** is used by *Peter Roach* (2009), who claims this model is the most frequently used in broadcasting, analysed in academic literature and dictionaries, and used in English language teaching. BBC (*the British Broadcasting Corporation*) is available worldwide (see Roach 2009). There are also other models of pronunciation discussed in academic literature,

such as Received Pronunciation (RP), which P. Roach views as "old-fashioned and misleading" (Roach 2009: 10).

As has already been written, the English vocalic inventory consists of more than forty distinctive sounds (phonemes), but only 26 letters are used to write down these sounds. The International Phonetic Association therefore developed the International Phonetic Alphabet – the set of standard symbols used to transcribe the phonemes (see Appendix 1). These symbols will be used during this course for word transcription. Phonetics and phonology view words as a set of sounds and not as a set of letters. Sometimes a word contains more letters than sounds (e. g. listen - 6 letters, 5 sounds), or vice versa (e. g. six - 3 letters, 4 sounds).

English spelling (orthography) is significantly different from the acoustic form of words. There are words with varied pronunciation and the same spelling (homographs, e. g. read /ri:d/-read/red/), or words that are written differently but we read them in the same way as another word (homophones, e. g. sun /sAn/-son/sAn/).

To distinguish the orthography of the words from their transcription, two sets of brackets can be used – square brackets [] which signalize the narrow, detailed transcription of a word; or slanted brackets // signalizing broad, less detailed transcription.

Exercise:

1. Make a chain of at least six words, starting with the first given word. Always change only one sound (phoneme) so that the meaning of the new word is always different. Do not change the number of phonemes. You can change the number of letters:

Example:

meet – feet – feel – peel – peace – seas – sauce – force – fierce – pierce – pears – fairs – fur etc	s,
pet – – –	
play	
house	
make	
bull	
······································	

2. Write the number of lette	ers and the number of so	sounds (phonemes) in these words:	
• black		thing	
• tall		• where	
• right		• subtle	
• should		 pneumonia 	
• knives		 psychology 	
• queen			
3. Read the transcription an	d rewrite down words i	in letters of alphabet:	
• /tɪn/		• /ɪn ˈ telɪdʒənt/	
• / teɪbl/		• /01ŋ/	
• /hæt/		• /tʃiːz/	
• / sɪksti/		• / weðə/	
• /waɪf/		• / b3:θde1/	
• / evri/		• /əʊld/	
• /teɪk/		• /aʊə/	
• /wpt/		• /fə netiks/	
	ters of alphabet and ex	ing forms. Rewrite the words in both fo explain their different meanings or use the clear.	
• /mi:t/		• /teɪl/	
• /seɪl/		• /wi:k/	
• /si:/		• /red/	
• /san/		• /pleɪn/	
• /steər/		• /pi:s/	
• /sti:1/		• /wan/	

•	/meɪd/			•	/dʒi:nz/		
•	/njuː/			•	/aʊər/		
•	/daɪ/			•	/flavər/	•••••	
	•	-	ords in the follow pare the meaning of	_			
La	st augus	t, I walked by	e the bus stop ma	id of glas	s and steal. I s	saw a 1	ribbon with an
ani	nouncem	ent tide to the	mettle witch pointe	ed to the w	hole in the gro	und. Th	ere was also a
ma	uil cellar	with a cart w	vith different types	of beats	and some seric	al snaci	ks. The celling
ma	uil told m	e that everythi	ng that he did not o	cell yester	day was waiste	d.	
Th 	e correct						

2 Physiological Aspects of Pronunciation – Articulation

The essential mechanisms of speech production are the speech organs that are necessary for phoneme articulation. Phonemes are the result of the articulatory organs work in the course of releasing the air from the lungs. Articulators are divided into four main groups. For detailed illustration see Appendix 3.

A classification according to organs' function in speech production (Pavlík 2000):

- a) respiratory organs lungs, trachea
- b) phonatory apparatus vocal folds (cords)
- c) resonators oral cavity, nasal cavity, pharyngeal cavity
- **d) modulating organs**: fixed teeth, alveolar ridge, hard palate (palatum)

mobile – lips, tongue, soft palate (velum), uvula

Respiratory organs help to inhale and exhale oxygen out of the body. The air stream escaping *the lungs* passes through *the trachea* and is voiced by the vibrating movement of a pair organ – *vocal folds* (cords). The air passing through *the glottis* (the opening between the vocal folds) is voiced, continuing through *the pharyngeal cavity* divided into two endings, to either *the oral* or *the nasal cavity*, and then continuing out of the body. The air stream can continue freely (making vowel sounds) or by passing an obstacle (making consonant sounds).

The vowel sounds are made by raising the tongue horizontally and vertically without making any obstacle either by the tongue or any other articulatory organs – the air stream escapes freely from the oral cavity.

Obstacles to the air stream are made by the movement of mobile articulators against each other (e. g. lips pressed together) or mobile articulatory organs against the fixed ones (usually the tongue touching the teeth, the alveolar ridge or the hard palate; or the upper lip touching the lower teeth). The products of these movements in speech are consonants.

The tongue, the biggest articulator consisting from muscular tissue, has the ability to move both horizontally and vertically. It can be divided into several parts: *tip, front, back, root* and *blades* (sides).

Exercise:

Read these anonymous tongue twisters. Which articulating organs are you using the most? Why are these tongue twisters difficult to read?

She sells seashells by the seashore. The shells she sells are surely seashells. So if she sells shells on the seashore, I'm sure she sells seashore shells.

Peter Piper picked a peck of pickled peppers. Did Peter Piper pick a peck of pickled peppers? If Peter Piper picked a peck of pickled peppers, where's the peck of pickled peppers Peter Piper picked?

How much wood would a woodchuck chuck if a woodchuck could chuck wood? He would chuck, he would, as much as he could, and chuck as much wood as a woodchuck would if a woodchuck could chuck wood.

Betty Botter bought some butter but she said this butter's bitter. If I put it in my batter it will make my batter bitter, but a bit of better butter will surely make my batter better. So she bought a bit of butter better than her bitter butter. And she put it in her batter and her batter was not bitter. So t'was better Betty Botter bought a bit of better butter.

(Adapted from Waters 2000: pp. 2-7)

SEGMENTAL PHONOLOGY

3 Vowels

As mentioned in the previous chapter, vowels are sounds made by modulating the air stream leaving the lungs through the oral cavity freely, without any obstacle. The modulation is provided by changing the size of the oral cavity, the degree of roundness of the lips (rounded, unrounded, neutral or spread position) and above all, the movement of the tongue horizontally and vertically in the oral cavity. Each vowel sound requires the articulating organs to be in a specific position for its production. Once the articulators assume the position for articulation of the vowel, they do not change. This causes the vowel sound to always have the same quality and sound the same in the course of the whole articulation. Due to the static position of the articulating organs, vowel sounds are viewed as "pure" (Roach 2009: 25). The position of the tongue in articulating the vowel sounds can be identified by the analysis of the four-sided diagram in Appendix 4.

There are 12 vowel phonemes unique to the BBC vocalic inventory. Each of these sounds differs from the others in *quality* (they sound different) and *manner of articulation* (the articulators assume a specific position). There are vowel sounds in BBC English similar to *cardinal vowel sounds* (vowels found in most vocalic inventories of European languages) and there are sounds unique to BBC English.

English vowels are divided into relatively short (*lax*) and relatively long (*tense*) sounds. This *length* (quantity) is only viewed as relative, because vowels are rarely produced and used in isolation; therefore their quantity is influenced by the quality of the previous and the following sounds. Under certain circumstances, long vowels can be shortened and short vowels can be extended (Roach 2009).

The vowel sounds are phonemes and in combination within larger units, such as syllables, they serve as *centres of syllables*. They can also form syllables on their own.

In the next part of this chapter you will find a theoretical description of the phonemes, a link to a video demonstrating the articulation of the individual vowels and exercises based on contrasting a particular vowel to the sound which is most similar to it in terms of its manner of articulation and the articulating organs engaged. Click also on the <u>link</u> where you will find more words containing a vowel and its contrast. For the vowel diagram, see Appendix 4.

Individual vowel phonemes

/ı/ and /i:/

For detailed instruction on the articulation and practice of /ɪ/ click here and for /i:/ click here

The difference between these two	vowel sounds is not o	only in their quantity	(length) but also
in their manner of pronunciation.			

/ı/ - relatively short, front, half-close

/i:/ - relatively long, front, closed

Exercise:

1. Underline the words containing /i:/:

police – dinner – leave – many - pizza – donkey – give – niece – fill – people – English – nominee

2. Fill in the gaps these words:

/'pɪti/, /'iːvnɪŋ/, /ˌdʒæpən'iːz/, /spə'geti/, /'wɒl.ɪt/, /'dɪnər/, /ɪ'tæljən/, /'θɪətə/, /pə'liːs/, /θiːf/, /mɪəl/

Liz: Where did you eat your yesterday with Jill?

Peter: I had pizza and Jill had in the new restaurant.

Liz: Did you like the?

Peter: The meal was not good and some stole my wallet as we were leaving for the to see the new play. Instead, we spent the night at the department.

Liz: What a! Next time try some!

- 3. Underline the correct word from these clues. Write the correct phonetic symbol next to the correct word:
 - a) buy some milk, will you buy one litre or one litter?
 - b) say your washing machine is broken, is it leaking or licking?
 - c) make some secret plans, will you scheme or skim?
 - d) listen to the music, will you listen to the lead singer or lid singer?
 - e) smile at someone, will you green or grin?

For detailed instruction on the articulation and practice of /æ/ click here and for /e/ click here
/æ/ - relatively short, front, half-open
/e/ - relatively short, front, half-open
1. Two words in each line have the same vowel sound – /æ/ or /e/ – but one has a different vowel sound. Underline the word with the different vowel sound in each line.
a) shall, medley, lattice
b) kettle, sect, flax
c) handymen, mailman, caveman
d) salary, access, reddish
e) gnat, plaid, Kenyan
2. Divide the names of body parts according the sound you pronounce /æ/ or /e/:
head, neck, chest, back, abdomen, leg, ankle, instep, elbow
/æ/
/e/
3. Add the suffix -man or -men to the words according to the meaning of the sentences and fill in the gaps. Check the pronunciation of the words in a dictionary:
cave-, camera-, mail-, chess-, fire-
a) I saw some playing chess.
b) The was filming his first film.
c) The delivered my parcel.
d) Do you like the new film about the brave from New York?
e) The scientist published an article about the Neanderthal family of

125/	and	/11./
/()/	ana	/11:/

/ʊ/ and /u:/
For detailed instruction on the articulation and practice of /u:/ click \underline{here} and for /v/ click \underline{here}
/v/ - relatively short, back, closed
/u:/ - relatively long, back, close,
The difference in articulation is not only in the quantity, for closer inspection compare the vowel sounds in the chart (Appendix 4)
Exercise:
1. Use the words in the sentences so that the meaning of the words is clear from your sentence example. If necessary, check the meaning of the words in dictionary:
/suːt/
/puːl/
/kʊd/
/ lʊkə/
2. When the letter "u" is read as /v/? Underline the words:
bull, bunny, bush, full, fun, husband, plum, push, rude, pull, sugar, sun, ugly, umbrella, utter
3. In which of these words is the phoneme /u:/?
blue, fool, foot, look, school, scooter, shoe, soup, should, touch, true, turn, up
4. Fill in the gaps with the following words:
/tʃuːɪŋ/, /suːp/, /huː/, /bʊk/, /pʊt/
a) The he gave you is in the box.

b) Do you know won the competition?

d) I always the new recipes into my notebook.

c) Stop the pencil!

/p/ and /ɔ:/
For detailed instruction on the articulation and practice of /p/ click here and for /ɔ:/ click here
/p/ - relatively short, back, open
/ɔ:/ - relatively long, back, half open
The difference in articulation of these sounds is not only in their quantity. For closer inspection compare the vowel sounds in the chart (Appendix 4).
Exercise:
1. Find the $\frac{1}{2}$ and $\frac{1}{2}$ words from these clues. What do the other words mean?
a) /bɔːd/ - you have nothing to do – bored or board
—
b) /kɔːd/ - you have just made a sound like a bird – cawed, chord or cored?
—
c) /kɔːt/ - you stole something and the police – caught you or court you?
d) /wpt/ - the unit of the electricity – watt or what?
e) /sɔːd/ - you have had a quick success, have you – soared or sword?
2. Put these /p/ and /ɔ:/ words in the text:
/ˈkɔːnə/, /ˈdɔːtə/, /dɒg/, /bɒks/, /ˈgɔːdʒəs/, /ˈtʃɒklət/, /dɔː/, /flɔː/, /klɒk/, /ˈhɒlɪdeɪ/, /ˈwɔːtə/, /fɔː/, /ˈpɔːtʃəgəl/, /θɔːt/, /ʃɒp/, /ˈkɒfi/, /bɔːt/
Welcome to our house, Aunt Paula. This is my sitting in the The
is sitting on the wooden next to her. There is a on the table and
a shoe under the piano. I them both in a duty free during our

e) If you are cold, you should eat some

Now it is half past three and my husband comes home at I am going to bot some for The is ticking!
'Λ/ and /α:/
For detailed instruction of the articulation and practice of $/\Lambda$ click <u>here</u> and for $/\alpha$:/ click <u>here</u>
/ʌ/ - relatively short, half-open, back
a:/ - relatively long, open, back
Exercise:
1. Divide the following words that have $/\alpha/$ and $/\alpha$:/, then put them in the correct line according to the sounds they contain:
branch, bus, cup, dramas, karmas, mother, number, psalms, shark, umbrella, uncle
/æ/
/ʌ/
2. Two words in each line have the same vowel sound – /ʌ/ / or /ɑː/ – but one has a different vowel sound. Underline the word with the different vowel sound in each line.
a) half, double, master
b) hush, calf, hut
c) understand, brother, last
3. Put these /n/ and /a:/ words in the dialogue.
/ˈkʌləz/, /maθs/, /ɑːnt/, /ˈmʌndeɪ/, /klɑːs/, /ˈmʌðə/, /dɑːns/, /ˈbrʌðə/, /ˈrʌnɪŋ/, /bʌs/, /frʌnt//mʌnθ/, /ˈsuːpəˌmɑːkɪt/, /təˈmɑːtəʊz/, /ˈɑːnsə/
Last my was waiting for me after in of my
school. Usually I go home by We were going to buy some in ou
local when my called. We did not, because we were

	out of time. I had to study for Tuesday. I also bought some water or the painting I am making for my It is his birthday next
/3:/	
	instruction of the articulation and practice of /3:/ click here
/3:/ - relative	ly long, central, half-close, half-open
Exercise:	
1. Put the wo	ords below in the correct line according to the vowel sound they contain:
	ught, circle, concert, fir, forced, four, furry, further, herd, horse, insert, mercy, ecurred, pall, recurred, secular, stirred, sturdy, summon, swell, urban, word
/3:/	
/Λ/	
/e/	
/ɔ:/	
2. Put these	/3:/ words in the dialogue:
/ˈsɜːkjələ/	, /dɪˈzɜːt/, /pɜːl/ , /ˈbɜːθdeɪ/, /θɜːst/, /ˈɜːli/, /ˈθɜːzdeɪ/, /hɜːd/, /prɪˈfɜː/, /wɜːk/
Berta: morning.	It was Jane's last I today at in the
Bern:	Will you buy her a present? Those freshwater earrings, or do you
	the necklace with the pendant?
Berta:	I will leave the work and I will inform you.
Bern:	Shall I buy her also a?
Berta:	Buy muffins for all and for some water.

3. What is it? Find the /3:/ words from these clues and write them down.

a)	/ˈstɜːdi/ strong and solid
b)	/tɜːf/ land with grass
c)	/ˈsɜːkjələ/ shaped like a circle
d)	/ˈsɜːmən/ a talk on a religious subject

e) /'a:bən/ related to a city or a town

/ə/

For detailed instruction of the articulation and practice of /ə/ click here

/ə/ is a central, half-open and half-closed vowel sound, which is always reduced and never stressed. It is the most frequently used vowel sound in BBC English.

Further use of /ə/ is discussed in Chapter 7.

Exercise:

1. Read the text. Identify where /ə/ is read.

The English have no respect for their language, and will not teach their children to speak it. They spell it so abominably that no man can teach himself what it sounds like. It is impossible for an Englishman to open his mouth without making some other Englishman hate or despise him. German and Spanish are accessible to foreigners: English is not accessible even to Englishmen. The reformer England needs today an energetic phonetic enthusiast: that is why I have made such a one the hero of a popular play.

(From Preface, G. B Shaw – Pygmalion)

a box of cereals

2. Read aloud the following expressions. Pronounce the /ə/ sound carefully:

•	a bag of sweets	•	a bowl of soup
•	a barrel of beer	•	a bucket of water
•	a basket of fruit	•	a can of soup
•	a bottle of water	•	a carton of milk

a case of wine

- a crate of apples
- a cup of coffee
- a flask of hot water
- a jar of pickles
- a jug of lemonade
- a mug of hot chocolate

- a pack of cards
- a pot of soup
- a sack of potatoes
- a tin of sardines
- a tube of toothpaste
- a tub of ice cream

4 Diphthongs and Triphthongs

Diphthongs are vowel phonemes which are not pure – the articulating organs move during their production, resulting in the production of two vowel sounds. The movement is gradual and gliding, and is performed within a single syllable (Roach 2009). Diphthongs are found at the centres of syllables and can stand on their own. There are eight diphthongs unique to the BBC English vocalic inventory. Graphic representation of the diphthong articulation can be found in Appendix 5.

The combination of the vowel sounds /ui/ does not result a diphthong, because the sequence of two vowel sounds is not realized within one syllable (e. g. /flu.id/, /dru.id/, /altru.ist/).

The quantity of diphthongs is equal to the quantity of long vowel sounds. The length of the first sound is ³/₄ of the length of the whole diphthong. The first sound is also stronger and louder than the second sound (e. g. *eye*, Roach 2009: 23).

Depending on the second sound (direction of the movement), Roach (2009) divides the diphthongs into two groups – *centring* and *closing*. Closing diphthongs end in the closing vowel sounds (/i/ and /v/), and centring diphthongs end in schwa /ə/.

Triphthongs are made by adding the schwa element at the end of closing diphthongs. They are the most complex vowel phonemes in BBC English. They are difficult for learners of English to recognize and also to learn their distribution. They occur mostly in the vocalic inventories of non-rhotic variations of English such as BBC English, where /r/ is not pronounced at the end of words or syllable boundaries.

In the next part of this chapter you will find a theoretical description of the phonemes, a video demonstrating the articulation of the diphthongs and exercises based on contrasting diphthongs to the sounds which are the most similar to them in terms of the manner of their articulation and the engaged articulating organs. Click also on the <u>link</u> where you will find more words containing the diphthongs and their contrast.

/19/ and /eə/

For detailed instruction of the articulation and practice of /1ə/ click here and for /eə/ click here

Two of the centring diphthongs, the first part is the starting point, the second sound is the direction of the movement

Exercise

1. Put these transcribed words in the sentences below:

/^leəri/, /hɪə/, /reə/, /peəz/, /teə/, /bɪə/, /hɪə/, /steəz/, /kəm ^lpeərɪŋ /, /kleə/, /beə/, /tɪə/

a) Let's have a picnic, I have some in the fridge!
b_{i}) Did you cry? You have some on your cheek.
c_{\cdot}) The are so steep!
d) It is too cold outside to have legs.
e_{\cdot}	This room is so sunny and
f)	The diamonds are very in nature.
g) Did you the noise outside?
h) Two kilos of, please!
i)	!
j)	It is like apples to oranges.
	wo words in each line have the same diphthong sound – /ɪə/ or /eə/ – but one has a different diphthong sound. Underline the word with the different vowel sound in each line.
a) air, heir, ear
$b_{\underline{c}}$) stair, stare, steer
C_{j}) hair, here, hear
d) fair, fare, fear
e_{i}) pare, pear, pier
/eɪ/ -	· /aɪ/ and /ɔɪ/

/eı

For detailed instruction of the articulation and practice of /eɪ/ click here, for /aɪ/ here and for /oɪ/ here

These are three closing diphthongs. The first part is a starting point, and the second sound is the direction of the movement. By adding /ə/ element, they can be transformed to triphthongs.

Exercise:

1. Write the appropriate /eɪ/, /aɪ/ or /ɔɪ/ diphthong symbol at the end of words in the text:

One day in Jul/.../, a b/.../ saw a pl/.../ne fl/.../ing in the sk/.../. The pl/.../ne was very h/.../. He p/.../nted at the pl/.../ne and shouted in a h/.../ v/.../ce: "That pl/.../ne is gr/.../t!" He enj/.../ed the fl/.../ght and wanted to b/.../ one as well. Then the r/.../n c/.../me. The b/.../ ran into the house and put some cr/.../ons and p/.../per on the t/.../ble. The drew /.../ght pla/.../es and spent a lot of t/.../me tr/.../ing to m/.../ke them perfect. When his parents c/.../me home, th/..../ brought him a new g/.../me with pl/.../nes.

2.	Rewrite the /eɪ/ - /aɪ/ - /ɔɪ/ words from Exercise 1 and then put them in the correct column.
	/eɪ/ —
	/aɪ/ —
	/ɔɪ/ –
3.	Add an /ə/ element to these words with diphthongs and practice the correct triphthong pronunciation. Write the words down on the lines below. Underline the triphthong written in letters:
	/baɪ/, /gəʊ/, /haɪ/, /leɪ/, /ləʊ/, /məʊ/, /peɪ/, /pleɪ/, /sləʊ/
/e	υ/ and /aυ/
Fo	or detailed instruction on the articulation and practice of /eu/ click here, for /au/ here
SO	nese are two of the closing diphthongs. The first part is a starting point, and the second und is the direction of the movement. By adding a /ə/ element, they can be transformed to phthongs.
Ez	xercise:
1.	Put these diphthong /ev/ and /av/words in the text below.
	/hav/ (2x), /vavəlz/, / lavdli/, /mav θ /, / lavdli/, /savnd/, / sləvli/, /ravnd/, /kləvzd/, /favnd/, /fəv/
	to make a perfect English? At first, you must speak and
	your cannot be You should speak and clearly. Some

		and consonants are made, when your lips are	<i>If you</i>
	this	s instruction difficult, there are which you	to do it.
2.		o words in each line have the same diphthong sound – /eʊ/ or /aʊferent diphthong sound. Underline the word with the different diphthon	
	<i>a</i>)	so, lost, comb	
	<i>b</i>)	tow, tall, somehow	
	c)	most, mould, cost	
	d)	show, mouth, shout	
	<i>e</i>)	mice, mouse, mine	

5 Consonants

Consonants are those phoneme sounds "which do obstruct the airflow" (Roach 2009: 20) by placing either a complete or a partial obstacle to the air stream leaving the lungs through the oral or nasal cavity, depending on the position of the soft palate. The majority of consonants are made when the soft palate is raised and an obstacle formed by the contact of mobile articulators with stable ones. These sounds are traditionally called *oral sounds*. There is a special group of consonant phonemes called *nasal sounds*, which are made by lowering the soft palate and allowing the air stream to leave through the nasal cavity (nose).

Consonants are distributed (used) at the edges of syllables, i. e. either in the initial or final position. They rarely form syllables (e. g. *Hm!*). However, some consonants are rarely or never used at the beginning of English words (e. g. /ʒ/), or at the end of words (e. g. /h/; Roach 2009).

Consonants can be classified according to various criteria. A comprehensive table of the consonant classification is available in Appendix 6. For the purpose of the phonetic analysis of text, we selected the three most significant criteria as identified by Roach (2009).

According to manner of articulation (the way the phonemes are made, consonants can be realized by various articulating organs), Roach (2009) identifies and describes the production of:

- a) *Plosives* which are non-continuants and sometimes called stops (Crystal 2010). They are made in several stages:
 - 1. creating the total obstruction of the air stream (closing phase),
 - 2. holding the air stream behind the closure (compression phase)
 - 3. releasing suddenly the air stream from behind the obstacle (release phases),
 - 4. accompanying the pronunciation of the sounds /p/, /t/ and /k/ by audible aspiration (post-release phase), unless they are preceded by /s/, when they lose their aspiration.
- b) *Fricatives* which are made by forming a narrow passage to the air stream and a slow separation of the articulators from one another. They are continuants; they can be made as long as possible.
- c) Affricates pronounced in two stages they start as plosives and end in fricatives. The affricates are only made by homorganic phonemes, i. e. they are made by the same set of articulators. There are the palato-alveolar /tʃ/ and /dʒ/. Also in the transcription, the symbols consist of two symbols which can also be used individually.

- d) *Laterals* are created by placing an obstacle in the middle of the oral cavity and the air stream escaping along the sides (latera) of the tongue.
- e) *Approximates* are made by the positioning of articulators close to the other articulator (proximity), but never really making the full contact.
- f) Glottal sound is made in the glottis, the opening between the vocal folds.
- g) *Semivowels* are made as vowels (no obstacle to the air stream), but are used as consonants (as edges of syllables).
- h) *Nasals* are made by lowering the soft palate to touch the back of the tongue, allowing the air stream to escape through the nose. For all other phonemes in English, the soft palate is raised.

According to place of articulation (articulation organs are engaged in pronunciation in different manners) Roach (2009) recognizes the consonants that are:

- a) bilabial the lips moving against each other
- b) *labiodental* the upper lip touching the lower teeth
- c) dental the tip of the tongue touching the back of the upper teeth
- d) alveolar the tip of the tongue touching the area behind the upper teeth
- e) post-alveolar the centre of the tongue touching the hard palate
- f) palatal the back of the tongue touching the hard palate
- g) velar the soft palate touching the back of the tongue
- h) glottal made in the opening between the vocal folds (glottis)

According to voicing Roach (2009) identifies that:

- a) fortis consonants require more energy for pronunciation (strong, voiceless)
- b) lenis consonants require less energy for pronunciation (weak, voiced)

In the next part of this chapter you will find a theoretical description of the consonants, a <u>video</u> demonstrating the articulation of the phonemes and exercises based on the contrasting of particular consonants to the consonant which is the most similar to it in terms of the

manner of articulation and the engaged articulating organs. Click also on the <u>link</u> where you will find more words containing the consonant and its contrast.

Plosives

/p/ and /b/

For detailed instruction of the articulation and practice of /p/ click here and for /b/ click here

Both plosive consonants are bilabial – the lips are pressed together in order to form a full obstacle to the air stream, holding the air behind the obstacle (the lips) and the sudden release of the obstacle. Based on voicing, these two plosive consonant phonemes are relative – the phoneme /b/ is voiced; the /p/ is voiceless, followed by aspiration (additional puff of after the release of the air sounding like /h/).

Exercise:

1. Are the sounds /p/ or /b/ read in these words? Transcribe them and check your transcription with a dictionary.

apex, bomb, climb, comb, corpse, crumble, debt, disposable, doorknob, dumb, doubt, hop, lamb, lamp, limb, marble, napkin, piggybank, pneumonia, psychology, receipt, rob, subtle

2. Put these /p/ or /b/ words in the dialogue.

Pam: Hello, Barbara! My ca... was late! Did I miss the happy couple?

Barbara: No, the ...ride and the groom have not arrived yet.

Pam: Great! Let's wait at the ...ack, under the ...alm.

Barbara: The weather is so ...almy today. I should have brought my ca....

Pam: The ...eachy one? It would look lovely on the ...each.

Barbara: What about that ...ack of children on the ...each?

Pam: Let's hope they will not spoil the wedding. It is the ...ride's ...ride!

3. All words in each line have the same consonant sound – /p/ but its quality in one of them is slightly different. Underline the word with the different consonant sound in each line. Why is the word odd in this group?

- a) spot, pot, port
- b) pot, spot, sport
- c) Pam, spam, bam
- d) bin, spin, pin
- e) tip, top, stop

/t/ and /d/

For detailed instruction on the articulation and practice of /t/ click here and for /d/ click here

Both plosive consonants are alveolar – the blade of the tongue is pressed against the alveolar ridge while creating a full obstacle to the air stream. Based on voicing, the phoneme /d/ is voiced; the consonant /t/ is voiceless, followed by aspiration.

Exercise:

1. Are these words read with final /t/ or /d/ at the end of these verbs? Write the correct sound between the slant brackets.

On Saturday morning I decided /.../ to go to the zoo. After I had finished /.../ my breakfast I brushed /.../ my teeth, washed /.../ the dishes and locked /.../ the door. I walked /.../ to the bus stop and when I realised /.../ I missed /.../ the bus. I called /.../ my friend, because I wanted /.../ to visit him. Unfortunately, he studied /.../ for his exam all night and needed /.../ to sleep. I changed /.../ my plans and walked /.../ to the nearest park. I listened /.../ the music and enjoyed /.../ the beautiful weather.

2. Underline a word in each line that contains an aspirated sound.

a) tip - dip

f) dear – tear

b) team – steam

g) great – grade

c) still - till

h) ladder – letter

d) dab - tab

i) inside – insight

e) stab - tab

j) bedding – betting

- 3. Two words in each line have the same consonant letter -/t/ or /d/ but one has a different pronunciation of the sound. Underline the word with the different consonant pronunciation in each line. Why is the pronunciation different?
 - a) hand, handful, handkerchief
 - b) bustle, bristle, brittle
 - c) Wednesday, Tuesday, Saturday

/k/ and /g/

For the detailed instruction on the articulation and practice of /k/ click here and for /g/ click here

Both plosive consonants are velar – the back of the tongue is pressed against the area between the hard and soft palates while creating a full obstacle to the air stream. These two plosive consonant phonemes are relative according to the voicing – the phoneme /g/ is voiced; the /k/ is voiceless.

Exercise:

- 1. Which of these words does not contain /k/ sound?
 - a) s<u>ch</u>ool, <u>ch</u>erry, <u>ch</u>aracter
 - b) <u>ch</u>in, <u>c</u>ity, kit<u>ch</u>en
 - c) \underline{k} nee, \underline{c} ell, $ne\underline{x}t$
- 2. Count the sounds you can hear in these words. Transcribe the words.

assign, campaign, champagne, cologne, design, disciple, fascinate, feign, fluorescent, foreign, gnat, gnome, muscle, reign, resign, scene, scent, scissors, science, sign

- 3. Fill in the sounds /k/, /g/ or another sound into the items in your shopping list:
 - ✓ a dozen of e/.../s

 \checkmark a/.../an of/.../orn

✓ ice/.../ream/.../ones

✓ a/.../ouple of apri/.../ots

✓ *a pa/.../of/.../arrots*

✓ a pump/.../in pie

 \checkmark a /.../ilo of su/.../ar

✓ a /.../allon of mil/.../

✓ brea/.../fast/.../ereals

✓ bo/.../ of /.../o/.../olate

Fricatives

/s/ and /z/

For detailed instruction on the articulation and practice of /s/ click here and for /z/ click here

These fricatives are alveolar – they are made by touching the tongue behind the teeth, allowing air to escape through this area. The phoneme /s/ is voiceless (fortis) and the phoneme /z/ is voiced.

Exercise:

1. Underline the words ending with /z/:

address, babies, bees, boys, bugs, bus, class, cheese, cookies, dress, dogs, erase, exercise, face, glass, fence, fingers, flowers, horse, hose, house, ice, juice, keys, knees, lips, legs, lettuce, miss, mouse, nice, nose, office, pass, please, pigs, purse, race, rose, sunrise, this, voice

2. Fill in the gaps the words:

/raɪz/, /pɪːs/, /wʌ /vɑːz/, /ˈbɪzi/, /tʃ	ns/, /ɪkˈskjuːz/, /dɪˈvaɪs/, /nɪːz/, /aɪs/, /ˈpreʃəs/, /bru:s/, /mɪz/, /mɪs/, /hɪː aɪˈniːz/, /desk/
Miss Susan:	Sanders, me!
Ms Sanders:	Susan! I am
Miss Susan:	I saw on his He slipped on a of
Ms Sanders:	Did he break my?
	He was sitting at the, when he had to to answer the in the next room.
Ms Sanders:	Tell me the rest of the story at!
Miss Susan:	The vase is in one

/f and /3

For detailed instruction on the articulation and practice of /ʃ/ click here and for /ʒ/ here

This fricative is post-alveolar – it is made by touching of the tongue in the area of the alveolar ridge. The phoneme /J is voiceless (fortis) and its voiced counterpart, the phoneme /3 is voiced.

Exercise:

1. Choose from the words containing \iint and \iint .

If...

- a) some work refers to some other work, is it allusion or Aleutian?
- b) you do not understand anything, are you in Confucians or in confusion?
- c) you want to know the exact size of something, do you have to mesher it or measure it?
- d) something is bright blue, is it asher or azure?
- e) you believe in something that is not true, are dilatational or delusional?
- 2. Fill in the $/\int/$ or /3/ symbol:
 - a) Add some /.../ugar to my coffee.
 - b) If you watch televi/..../n, you can learn many things.
 - c) I u/.../ually wake up at six.
 - d) My best friend works as a ca/.../ier in a supermarket.
 - e) The school performance of my daughter gave me an enormous plea/..../re
 - f) I bought a bei/.../e coat.
 - g) Licori/.../e is used in sweets.
 - h) Last summer, he sailed across the Atlantic o/.../ean.
 - *i)* This champagne is reserved for special occa/.../ion.
 - *j)* The famous musi/.../ian is his brother.

/f/ and /v/

For detailed instruction of the articulation and practice of /f/click here and for /v/click here

The plosive consonant /f/ is labiodental and is created by touching the upper front teeth and lower lip. This phoneme is voiceless (fortis) and its voiced counterpart is the phoneme /v/.

Exercise:

1.	Fill	in the gaps the words containing the sounds /v/ or /f/:
	<i>a</i>)	The parts of the body between knees and ankles are called
	<i>b</i>)	The famous museum in Paris is called
	c)	The phonatory organ in the neck is called folds.
	d)	The alcoholic beverage made of grapes is called
	<i>e</i>)	The trees lose the in the autumn.
	f)	The place where people put their precious property is called
	g)	A person fighting against you is your
	h)	Brides on the day of wedding usually wear
	i)	The books are on the book
	j)	The other name for a boat is a

/θ/

For detailed instruction on the articulation and practice of θ /click here

The fricative consonant is dental – the tongue touches the inner side of the lower teeth, air escapes trough the narrow passage between the tongue and the teeth. It is a voiceless consonant (fortis) and its voiced (lenis) counterpart is /ð/.

The both of them are very important to learn, as they both have several minimal pair consonants.

Ex	ercis	e:
1.	Find	tŀ

1.	Find the oc	ld word in each line. Concentrate on the sound/ θ /.
	a) heart,	ticket, thought
	b) moth,	truce, worth
	c) half, ti	horn, through
	d) free, th	hin, deaf
	e) thermo	al, mitt, wealth
	f) kiss, n	nouth, mouse
2.	Fill in the §	gaps with the words containing the sound θ .
		evənθ/, /ɪnˈθjuːziæsts/ , /gareθ/, /nɔːθ/, /p3ːθ/, /θæŋk/, /θaɪ/, /ˈθɜːzdeɪ/, æθlɒn/, /ˈθrɪlɪŋ/, /truːθ/, /ˈwelθi/, /juːθ/, /ˈʌðə/
	the	
	Gareth:	Well, I was and my was sore so tried my best.
	Reporter:	Is it to win such important contest?
	Gareth:	Yes, I will celebrate with of my brothers tonight.
	Reporter:	Yes, the must celebrate. What would you tell triathlon?
	Gareth:	Well, it takes a lot of sacrifice and you will never become
	Reporter:	And when will you head back to the?
	Gareth:	On
	Reporter:	you for the interview.
/ð/	,	
Г.	بناء دانمه داد	activation on the articulation and practice of /ǎ/ aliak have

For detailed instruction on the articulation and practice of \slash click <u>here</u>

The fricative consonant is dental – the tongue touches the inner side of the lower teeth, air escapes trough the narrow passage between the tongue and the teeth. It is a voiced consonant (lenis) and its voiceless (fortis) counterpart is $/\theta$ /.

Both of them are very important to learn, as they both have several minimal pair consonants.

Exercise:

- 1. Find the odd word from each of the lines below. Concentrate on the pronunciation of the letters "th".
 - a) bathe, scythe, booze
 - b) this, booth, load
 - c) seize, bathe, whizz
 - d) then, than, den
- 2. Fill in the gaps in the text with the words from transcription:

$\label{eq:continuous} $$ ''bei\deltain/, 'bu:\delta/, ''aðə/, ''bbðərin/, ''bri:\deltain/, 'kləvðz/, ''feðəz/, '\text{0}rais/, 'ləv\text{0}rd/, ''ma\text{0}a/, ''ma0$
/'ʌðə/, /'rɑːðə/, /wɪ'ðaʊt/, /wɜːθ/, /mʌnθ/
Last Beth Smith needed to call her She found the closest telephone
and made the phone call. When she wanted to open the door, she realized the
door was blocked by an enormous pile of She started
heavily and in her own sweat. She tried to open the door the way
but she only made her very dirty. It just was not it! She it! She
always some people so she was waiting patiently. Next time she
would check her mobile, than leave her house it!

/h/

For detailed instruction of the articulation and practice of /h/click here

The fricative consonant /h/ is a glottal created by opening and closing the vocal folds (glottis). This phoneme is made by weak voicing and the result is a breathy voice. It is always followed by a vowel sound. During the production of the /h/ sound, the articulating organs assume the position of the following vowel sound, which means they are always in a different position.

Exercise:

1. In these words, is the /h/ read or silent? Underline the words with silent /h/.

beehive, behaviour, downhill, exhaust, ghost, head, heir, hike, honest, honour, hook, hour, inherit, mahogany, rehearsal, rhyme, vehicle, whole

- 2. Fill into the words /w/ or /h/:
 - a) /.../opper is used to transport small things from one container into another.
 - *b)* /.../ip is a part of the human body.
 - c) /.../ale is the largest mammal.
 - d) To /.../ang something is to attach the top part of something and the rest is free to move.
 - e) Steering /.../eel is a part of a car.
 - f) High/.../eels can be uncomfortable.

Affricates

/tf/ and /d3/

For detailed instruction on the articulation and practice of /tʃ/click here and for /dʒ/ click here

Affricates are post-alveolar – they are made homorganically by a touch of the tongue in the area of the plosive phoneme and then fluently continuing for the fricative articulation. The phoneme $\frac{t}{d}$ is voiceless (fortis) and its voiced counterpart is the phoneme $\frac{d}{d}$.

Exercise:

- 1. Identify the odd word in each line. Concentrate on the sounds $\frac{d}{d}$ or $\frac{d}{d}$:
 - a) touch, match, chronology
 - b) Jacques, Jane, June
 - c) literature, future, station
- 2. Fill in the gaps of the text by the words containing the sounds /dʒ/ or /tʃ/:

/ˈrʌʃən/, /frɪdʒ/, /ˌeksɪˈbɪʃən/, /ˈvɪlɪdʒ/, /ˈfjuːtʃə/, /dʒiːnz/, /tʃekt/, /dʒuːn/, /tʃek/, /ˈpɪktʃəz/, /ˈtemprəʃə/, /ˈdʒækɪt/, /ˌɪnfəˈmeɪʃən/, /ˈskʌlptʃəz/, /ˌekspəˈzɪʃən/
Last, my sister visited a exhibition in a German She
all the necessary in the brochure. She wanted to see some
but only the of marble was open. The
in the museum was similar to one in She had to wear long
and a warm In the she wants to visit a gallery in the
Republic.

Semivowels

/w/ - /v/

For detailed instruction on the articulation and practice of /w/ click here

The approximate /w/ is a semivowel – phonetically like a vowel (made like a vowel, without any real obstacle in the air stream) and phonologically as a consonant (used at the edge of syllables, never as peaks of syllables). In terms of articulation, the articulating organs (lips) come to proximity, but they never touch. In pronunciation, there is also a short sequence of /u/ pronunciation. Also, before the semivowels, the indefinite article is used.

Its most important minimal pair phoneme is the phoneme /v/.

Exercise:

- 1. Find the odd word in each line. Compare the sounds /v/ or /w/.
 - a) wet, vet, whale
 - b) square, wide, velar
 - c) veil, vent, worse
- 2. From two words choose the appropriate word to match the short description. What does the other word mean?
 - *a)* The meat of a calf veal or wheel?
 - *b)* The alcoholic beverage vine or wine?
 - c) The poisonous snake viper or wiper?

- d) The slang word for holiday in plural vacs or wax
- e) To become weaker vein or wane
- f) The part of clothing vest or west
- *g)* The doctor for animals vet or wet
- *h)* To be in love with oneself to be vane or wane
- *i)* One line of poem verse or worse
- *j)* To cry veil or wail

/j/

For detailed instruction on the articulation and practice of /j/click here

The approximate /j/ is another semivowel – phonetically like a vowel (made as a vowel, without any real obstacle in the air stream) and phonologically as a consonant (used at the edge of syllables, never as peaks of syllables). In terms of articulation, the articulating organs (back of the tongue against the soft palate) come into proximity, but they never touch. In pronunciation, there is also a short sequence of /i/ pronunciation.

Exercise:

1. Underline the words with the sound /j/

beautiful, Europe, gel, interview, Jack, January, jet, jot, juice, new, student, yacht, yell, university, use, yak, yet

- 2. Find the odd word in each line. Concentrate on the sound /j/ in these words:
 - a) yesterday, interview, jogging
 - b) jealous, jacket, young
 - c) queue, jasmine, unique
- 3. Fill in the gaps in the words below with the sound i/j/ or i/dʒ/.
 - *a)* I listen to the m/.../usic every day.
 - b) The on/.../on makes me cry.

- c) /.../une is my favourite month of the /.../ear.
- d) The movie was a h/.../ge success.
- e) One orange /.../uice, please!
- f) Ex/.../use me, do you know Jim Smith?
- *g)* What a beautiful /.../ellow dress!
- *h)* He told me a really funny /.../oke.
- i) If it makes /.../ou happy...

Nasals

/m/ and /n/

For detailed instruction of the articulation and practice of /m/ click here and for /n/ click here

The bilabial nasal /m/ is created by pressing the lips together simultaneously to lower the soft palate.

The alveolar nasal /n/ is created by the tongue touching the alveolar area while the soft palate is raised.

They both can also be syllabic consonants.

Exercise:

1. When is the sound /n/ silent in these words?

autumn, brown, clown, column, condemn, current, damn, fern, hymn, hyphen, lawn, pattern, pond, solemn

2. Fill in the sound /m/ or /n/.

Last su/_/er, my friend Ann and her husband Dan fro/_/ Belgiu/_/ visited Campania in Italy. They e/_/joyed the view fro/_/ Vesuvius and the following day they ad/_/ired the beautiful /_/urals in Pompeii. On Su/_/day they decided to travel by a local trai/_/s to Naples to visit the fa/_/ous Archaeological /_/useu/_/. At lu/_/chti/_/e, they ate sa/_/dwich in the Ju/_/e su/_/. I/_/ the eve/_/ing they swa/_/ in the swi/_/ing pool at their

hotel. They took ti/_/e for di/_/er with their frie/_/ds, the real Neapolitans. So/_/eday, they wa/_/t to visit Naples agai/_/!

/ŋ/

For detailed instruction on the articulation and practice of $/\eta$ / click here

The velar nasal is created by touching the back of the tongue to the velar area while the soft palate is lowered.

This consonant is distributed (used) only in certain combinations – it must always be followed by the phonemes $\frac{k}{\sigma}$ or $\frac{g}{s}$.

The sound /k/ is always read, however the pronunciation of /g/ depends on the morphological structure of the word. If the word is simple, the sound /g/ is pronounced (e. g. jungle), while the derived words keep their original pronunciation (e. g. belongings = belong + ing + s) and the sound /g/ is not read.

An exception is made at the end of comparatives and superlatives of adjectives (e. g. younger, youngest).

The sound $/\eta$ / is always pronounced at the end of the participles of verbs (e. g. talking, singing, sitting, sleeping etc.)

Exercise:

- 1. Fill in the gaps with the sound /n/ or $/\eta/$.
 - a) My friend visited Ha/.../over last year.
 - b) You need to show your to/.../gue to the doctor.
 - c) We looked at the rui/.../s of the old castle in Dubli/.../.
 - d) The vampires have lo/.../g fa/.../gs.
 - e) The si/.../ers have to confess.
 - f) Do you like to spend your summer holiday in the mou/.../tai/.../s?
 - g) Stop! You are doi/.../g it completely wro/.../g!
 - h) Henry VIII is the famous E/.../glish ki/.../g with six wives.
 - i) Did you visit everythi/.../g you wanted, when you were in Ho/.../ko/.../g?

- *j)* The robi/.../ had its wi/.../g broken.
- 2. Each line contains one word that differs from others. Find the odd word and explain why. Concentrate on the sound $/\eta$ /.
 - a) think, tank, sing
 - b) bang, tang, wink
 - c) wing, sink, tank
 - d) ping, pink, think

Approximants

/1/

For detailed instruction on the articulation and practice of /l/ click here

The lateral consonant l comes in two variations – a clear l and a dark l which are in allophonic relation (they do not change the meaning of the words).

The clear /l/ is always followed by a vowel sound and can be used either in the initial or medial position in the word (e g. *Lisa*. *Alex*).

The dark /l/ is always followed either by another consonant or silence. It can be found only at the end of syllables or words (e. g. *Anabelle*, *Wilma*).

The phoneme /l/ can be used as a syllabic consonant (see Chapter 6).

Exercise:

1. Identify, whether the sound /l/ is dark or clear. Explain why and underline the words with dark /l/.

alive, April, Brazil, Colorado, cancel, casual, envelope, fingernail, island, July, muscle, pencil, school, talented, tutorial, usual, violin, wall, whale

2. Many words in the text below contain the letter "1". Underline the words with silent /l/.

Alaskan zoos are very different to the ones in Florida. The animals do not only live in welded cages, like calves or snowy owls, but they also live in aquariums, like whales or salmons. The folk visiting the zoos know that the animals need to stay calm. Should some

celebrity with paparazzi come, the zoos always call them first and ask for half an hour to talk about the rules, which are also written on the chalkboard behind the girl selling the tickets.

On the other hand, some exotic birds in Florida zoos like flying around the palms; some of them sit neatly as children in school. Animals like lions walk, some crawl, like large snails or crocodiles. If you visited either of the two types of zoo, you would see that the animals are all equally beautiful.

/r/

For detailed instruction of the articulation and practice of /r/ click here

The lateral approximant consonant /r/ is distributed (used) very differently across the English accents. In the BBC pronunciation (non-rhotic accent), it is only found at the beginning of the words or syllables, never at the end, or if followed by silence. In the rhotic accents, /r/ can be found in all positions within words (initial, medial, final).

The phoneme /r/ is made by the tongue approaching but never really touching the alveolar area in the mouth. The specific BBC /r/ is retroflex and unique to the BBC consonant inventory, therefore completely different from other types of /r/ sounds across European languages.

The phoneme /r/ can be used as a syllabic consonant.

Exercise:

e. g. b*aste – braced

1. Add the /r/ element to these words in the place of the (*) to make a new word. The spelling of the new word may be significantly different.

b*ane c*owed b*eef d*aft b*itten g*o b*ooze p*ies k*iss *itch c*all *isle k*ate *owes

sch*eme	t*ailor
*eye	<i>t</i> *00
st*ate	*apt

- 2. Fill in the sounds /l/ or /r/ to match the definition. Then, change the sound you added for the other sound (/r/ or /l/) and explain the meaning of the other word?
 - a) If you reach your destination, you a /.../ive.
 - b) If something is without taste, it is b/.../and.
 - c) If something is uncooked, it is /.../aw.
 - *d)* To sweep the floors, we use b/.../oom.
 - e) The trees have the /.../oots under the ground.
 - f) If you tell someone incorrect information, you mis/.../ead them.
 - g) You can swim in a /.../ake.
 - *h)* To paint, you need a b/.../ush.
 - i) Currants belong to the group of be/.../ies.
 - *j)* If you find a mistake, you usually have to co/.../ect it.
- 3. Is the sound /r/ read in these words and expressions? If the /r/ is not read, which sound replaces it? Which sound is used instead of /r/ in BBC English at the end of some words?

sports team, hairy boy, near encounter, hair dryer, yellow card, year of a dragon, leather purse, more art, weird feeling, museum art, alarm clock, butter biscuits, fair share, sparkling eyes, learn English

SUPRASEGMENTAL PHONOLOGY

6 Syllable

So far, sound production has been discussed on the level of articulation of individual phonemes, i. e. on the segmental level. The phonemes have been viewed in isolation and ideally. In reality, people rarely pronounce individual sounds, but they usually combine them into higher units, such as syllables, words or sentences. The combinations of sounds are not random; the use of individual phonemes in combination is called *distribution* (Roach 2009). The quality of phonemes in combination changes, as they are pronounced according to the nature of the sounds preceding and following them. In larger chunks of texts, other features of speech are also prominent. They are called suprasegmental features (stress, intonation and rhythm) also called prosody, which will be discussed in Chapters 7 and 8.

The smallest combination of phonemes which is analysed in suprasegmental phonology is called a *syllable* (Roach 2009).

The syllable is not only the smallest unit of suprasegmental phonology, but also the smallest rhythmical unit, formally consisting of the centre and its edges.

The centre of the syllable (the nucleus, the peak) is an obligatory part of the syllable and usually it is a vowel sound (a monophthong, a diphthong or a triphthong). Occasionally, the centre of the syllable can be made by syllabic consonants (see Chapter 7). A syllable containing only its centre is called a minimal syllable.

The edges of the syllable are not fundamental for syllable formation and are called **the onset** (the consonant sounds preceding the vowel sound) or **the coda** (the consonant sounds following the centre).

Roach (2009) recognizes several types of onsets:

- a) A zero onset no consonant preceding the centre of syllable, e. g. -ai-m
- b) An onset with one consonant, e. g. r-ai-n
- c) An onset with a consonant cluster of three types:
 - 1. An onset with two consonants, one of them being the pre-initial consonant (consonant s) and the other being the initial consonant (other consonant than s), e. g. st-ai-n
 - 2. An onset with two consonants, one of them being the initial consonant (one of about only 15 consonants) and the other one being the post-initial consonant (one of them being either l, r, w, j), e. g. *tr-ai-n*
 - 3. An onset with three consonants, the combination of onset types described above, e. g. *str-ai-n*

Similarly, there are also several types of codas (Roach 2009):

- a) zero coda no consonant following the centre of the syllable e. g. s-ee
- b) coda with one consonant; the consonant is called final and can be any except for /h/, /w/, /h/; /r/ are rarely a final consonant sound in the BBC accent e. g. *s-ee-d*
- c) coda with a consonant cluster of three types:
 - 1. coda with a pre-final (m, n, n, l, s) and a final consonant, e. g. c-a-mp, w-i-nd, th-a-nk, e-lm, pro-t-e-st, etc.
 - 2. coda with a final and post-final consonant (z, s, t, d, θ) e. g. *d-e-ns*, *c-a-bs*, *ed-i-ct*, *h-o-ld*, *ab-s-i.nth*, *etc*.
 - 3. combination of the coda types described above e. g. c-a-mps, w-i-nds, th-a-nks, e-lms, prot-e-sts, d-e-nts, c-a-rbs, ed-i-cts, , h-o-lds, ab-s-i-nths, etc.

In contemporary BBC English, there are words with a maximum of four consonant sounds at the end (e. g. contexts)

Syllable centre and coda create **rhyme.** The arrangement of words with similar rhyme is typical particularly for poetry.

Exercise

1. Divide the words in the groups according to the number of syllables:

actor, after, atom, bakery, base, cause, celebration, dreaming, glove, graffiti, hideous, immature, industry, life, miserable, mistake, necessary, poetry, pole, pretend, private, punishment, rage, rotate, semicircle, signature, silent, snake, sentence, spider, spoke, stimulation, syllable, thoughtful, tongue, transformer, trivial, violation, yelled, zero.

- a) 1 syllable words:
- b) 2 syllable words:
- c) 3 syllable words:

- d) 4 syllable words:
- 2. Describe the syllable structure in the words from the previous exercise. Use a dictionary if necessary. Identify the centre of the syllable, the edges and their structure.

Example: actor / | æk.tə/ – two syllable word

 1^{st} syllable / | æk/ – zero onset, centre = /æ/, coda = /k/ – single initial consonant

 2^{nd} syllable /tə/ – onset /t/ – single final consonant, centre = /ə/, no coda

3. Make rhyme to these words:

Example: red – bed

- *coast gh*___
- green cl _ _ _
- *yes ch*___
- *twenty pl*____

- *marry ch____*
- truth t_ _ _ _
- *well-sh___*
- *vine shr* _ _ _

7 Stress

Stress is the first suprasegmental feature discussed in this practice material. Stress can be perceived on syllables, words (word stress) or even higher units (sentence stress). Stressed sounds are *empathetically* pronounced sounds that are perceived by the listener as a prominence. **Prominence** is a pronunciation feature consisting of four other aspects – *the quantity* (length), *the loudness, the specific quality of sounds* and *the pitch shift* of the stressed sounds in comparison to the non-prominent sounds (Roach 2009). In terms of their production, stressed sounds require more muscular energy by the speaker. The stress (prominence) is only relative – some sounds are naturally stronger than others, some sounds are always weak (e. g. /ə/). In phonological analysis, the relative strength of the sounds is viewed from the point of production and perception, and only then compared to other sounds in order to identify the most and least prominent parts of the speech.

Relative prominence results in different levels of word and sentence stress (Roach 2009). The sounds carrying the highest degree of prominence carry **primary stress**. This is naturally carried by one-syllable words or by one of the syllables of a two-syllable word. Longer words can carry also **secondary stress**; some syllables in longer words even carry **tertiary stress**. Stressed syllables in speech alternate with **unstressed** syllables. There are even certain syllables or words that are never stressed (*weak syllables* and *weak words* discussed in the following chapter). Stress production is physiologically based and it would be unnatural to emphasize every syllable in naturally connected speech.

The International Phonetic Association introduced the transcription symbols of word stress:

- Primary stress /'/ short vertical stroke on the upper line of the word (e. g. /baɪˈɒgrəfi/
- Secondary stress / / short vertical stroke on the lower line of the word / baiə græfikəl/
- Tertiary stress no symbol or a small circle below the syllable carrying the tertiary stress (e. g. / ɔtəbaɪəˈɡræfikəl/)

Stress is one of the suprasegmental features of language studied by suprasegmental phonology. It means that stress has the ability to change the meaning of individual words or whole utterances. Word and sentence stress also make speech more natural and comprehensible for the listener. Word stress is a complex matter and in English it is always a specific pronunciation feature of a given word (Roach 2009). English does not have a fixed stress placement, in contrast to such languages as Slovak, where the stress is rarely placed on any other than the first syllable of a word. In English stress placement is random, as it depends on several criteria. The criteria of stress placement as described by Roach (2009) are complementary and depend on:

I the number of syllables

II the nature of syllables

III the grammatical category of word (noun, verb, adjective)

IV the morphological structure of words (simple, complex, compound)

In the following section, the criteria as defined by Roach (2009) will be discussed and presented for closer inspection.

I The number of syllables

Monosyllabic words are stressed naturally.

In two-syllable simple words only one of the syllables can be stressed, never both of them. Stress placement pattern then follows the rule regarding the nature of the syllable (see Criterion II) in words belonging to all word classes, therefore:

- 1. The first syllable is weak then the second syllable is stressed.
- 2. The second syllable is weak then the first syllable is stressed.

If both syllables are strong, the stress placement follows the rule according to the word class, e. g. /'m.salt/ (n.) and /m'salt/.

Three-syllable simple words follow the rules regarding the nature of the syllable (II) and the rules regarding the word category (III).

II The nature of the syllable

Not all sounds and syllables are equally prominent in naturally connected speech. Some syllables are relatively strong (prominent – long, strong, loud and different in quality), some syllables are less prominent – they are naturally weak. Their weakness lies in the relatively lower loudness, shortness and qualitative difference from the strong syllables.

The relative strength of the syllable depends on the quality of its peak. The peak in a syllable is usually a vowel sound (monophthong, diphthong or triphthong) or, under certain circumstances also a syllabic consonant (see part C). Any syllable can be weak – initial, medial or final syllable in words.

Weak syllables have their peak in a relatively small number of vowel sounds:

- a) the vowel "schwa" /ə/
- b) the close front /i/ and the close back /u/
- c) the syllabic consonant /m/, /n/, /n/,

A brief description of the individual weak peaks in syllables (Roach 2009):

A) the vowel "schwa"

It is the most frequently used vowel in BBC English. It is never stressed; it always peaks in weak syllables. Schwa does not correspond to any particular letter in the English alphabet, but there are some rules helping to identify its occurrence in BBC English:

- 1. Spelt as "a", e. g. <u>a</u>wake
- 2. Spelt as "-ar", e. g. scholar
- 3. Spelt as "-ate" in adjectives, e. g. subordinate
- 4. Spelt as "o", e. g. police
- 5. Spelt as "or", e. g. actor
- 6. Spelt as "e", e. g. permission
- 7. Spelt as "er", e. g. disaster
- 8. Spelt as "u", e. g. surprise
- 9. Spelt as "ough"e. g. thor<u>ough</u>
- 10. Spelt as "ou", e. g. conscious
- B) close vowels /u/ and /i/, e. g. tipsy, newsroom, etc.

They are relatively difficult to recognize. They are not in opposition to/ σ / or u; / τ / or /i:/. They typically occur in these positions:

- 1. at the end of words ending with "-y" or "-ey", or at the end of morphemes followed by a vowel, e. g. *sunny*, *homey*, *etc*.
- 2. in prefixes "re-", "pre-", "de-" followed by another vowel sound, e. g. <u>reappear</u>, reorder, deodorant, etc.
- 3. in the suffixes "-iate", "-ious" stretched over two syllables, e. g. *differentiate*, *vicious*, *etc*.
- 4. in the words "he", "she", "we", "me", "be", "the" followed by a vowel sound, e. g. he entered, she asked, we interviewed, me and you, be it, the apple, etc.
- 5. in other words if they contain the vowel letter "i" or "e" read as /i/ in unstressed position, e. g. evacuee, illiterate, etc.

6. in words where the phoneme /u/ is followed by another vowel sound, e. g. *evac<u>u</u>ate*, *etc*.

C) syllabic consonants

In English, the list of consonant phonemes, which can be the peak of a syllable, is relatively long. Those consonants are: l, r, or the group of nasal consonants (m, n, η) . From the aspect of articulation they are consonants, but from the point of distribution (use in pronunciation) they can be considered vowels. The IPA symbol for syllabic consonants is a short vertical stroke under the syllabic consonant (e. g. η)

Syllabic /l/

The distribution of the syllabic /l/ is not equal in all English accents (lateral plosion, Roach 2009); in BBC English it is typically found:

- a) Following an alveolar consonant e. g. mottled, kettle, etc.
- b) Following a non-alveolar consonant e. g. humble, apple, etc.

The /l/ sound is always dark (see Chapter 5). If it is followed by the letter "-e" in orthography, it is not read (see above).

Sometimes the sound /l/ can also stand at the end of the word – typically as part of the suffix – "-al" or "-el", e. g. *bacterial*, *level*, *etc*.

Syllabic /n/

It can stand after a plosive or a fricative consonant followed by the letter "n" (nasal release, Roach 2009) in the following syllable:

- It can be in the position following the phonemes /t/, /d/, /s/, /z/, e. g. beaten, sudden, person, reason, etc.
- After non-alveolar consonants it is less frequent, e. g. Charleston, ribbon, etc.
- After f and v, the syllabic consonant is more common, e. g. raven, soften, etc.

Syllabic /m/ and /n/

Less frequently used, e. g. stardom, tighten, etc.

Syllabic /r/

It occurs mostly in so-called rhotic accents, in BBC English it is more rare, e. g. mystery, superman, etc.

Syllabic consonant combination

The combination of syllabic consonants is relatively frequent, e. g. *professional*, *missionary*. Pronunciation of these words can also be with the sound /ə/.

III Grammatical category of the word

Roach (2009) claims that:

- 1. Nouns and adjectives have a tendency to be stressed towards the beginning of the word, unless the first syllable is weak (compare /ˈkɒn.tekst/ and /diˈəʊ.dər.ənt/.
- 2. Verbs have a tendency to be stressed towards the end, unless the last syllable is weak (compare /dr'zaɪn/ and /'spf.ən/).

IV The morphological structure of the word

- a) Simple words (e. g. tin, get, nice, now etc.) consist only of a stem.
- b) Complex words consist of prefixes preceding or suffixes following the stem of the word (e. g. *easy uneasy easiness uneasiness*).
- c) Compound words consist of two independent words joined together (e. g. hometown, well-being, tea bag).

Monosyllabic words are also **simple** and they tend to be naturally stressed, in the polysyllabic words only one of the syllables carries primary stress. Simple words also tend to be stressed according to criterion II (the nature of syllables) or grammatical category of words (criterion III – nouns usually stressed towards the beginning of the word, verbs and adjectives towards the end).

Peter Roach (2009) claims that the prefixes in **complex** words influence stress placement in words is such a complex way, that there is no regular or predictable way of pronouncing the words with prefixes, therefore they should be pronounced according to the rules applying to words without prefixes. However, some phonetician identified typical influence of prefixes on word stress placement (for further reference see Pavlík 2000).

On the other hand, suffixes behave in three predictable ways in English (Roach 2009):

```
1. suffixes that carry primary stress
```

```
"-ee": employee, interviewee
```

2. suffixes that do not influence primary word stress placement

```
"-able": capable, knowledgeable
```

- 3. suffixes that shift the word stress within the root of the word in two ways:
 - a) on the last syllable of the stem:

[&]quot;-eer": engineer, pioneer

[&]quot;-ese": Japanese, obese

[&]quot;-esque": burlesque, statuesque

[&]quot;-age": coverage, peerage

[&]quot;-al": denial, approval

[&]quot;-en": shorten, lengthen

[&]quot;-ing": boring, entertaining

[&]quot;-like": lifelike, warlike

[&]quot;-less": sleeveless, countless

[&]quot;-ly": slowly, naturally

[&]quot;-ment": abandonment, advertisement

[&]quot;-ness": highness, business

[&]quot;-ous": dangerous, frivolous

[&]quot;-fy": satisfy, modify

[&]quot;-wise": likewise, otherwise

[&]quot;-y" (in adjectives or nouns): sunny, shorty

[&]quot;-ish" (in adjectives): childish, foolish

[&]quot;-eous": courageous, homogeneous

[&]quot;-graphy": geography, iconography

Compound words belong to various word classes (nouns, verbs, adjectives, adverbs etc.) and they can be made either from the same word category (e. g. noun+noun) or from two different word categories (e. g. numeral+adjective). It is important to know their structure in order to identify word stress placement, which is also governed by certain rules:

- 1. Primary stress is usually on the first element = noun + noun, e. g. 'toothbrush
- 2. Secondary stress is on the first element, primary stress on the second element
 - a) adjective + past participle, e. g. long-a waited
 - b) compound adverbs, e. g. further more
- c) compound verbs = secondary stress on the first element, primary stress on the second element, e. g. ill-a'dvised

Word-class pairs

The word class of English words plays a significant role in stress placement. The general rule of stress placement is that the nouns tend to be stressed towards their beginning; the verbs and adjectives tend to be stressed towards the end. This rule is applied in agreement to previous stress placement rules (I-III).

In English, there are words which have the same spelling, but they can belong to a different word class. Their pronunciation therefore differs in stress placement and consequently also in the pronunciation of individual phonemes. These words can belong simultaneously in two or

even three word classes (nouns, adjectives, verbs). The stress placement follows the above mentioned rule IV. The meaning of these words is related, but in some of these words the meaning is significantly different. Roach (2009) lists the following words:

W	ord	Verb	Noun	Adjective
•	object	/əb dʒekt/	/ vb.dʒɪkt/	-
•	subject	/səb dʒekt/	/ sab.dzekt/	/ˈsʌb.dʒekt/
•	record	/rɪˈkɔːd/	/ˈrek.ɔːd/	/ˈrek.ɔːd/
•	abstract	/əbˈstrakt/	/ æb.strækt/	/ˈæb.strækt/
•	segment	/seg'ment/	/ˈseg.mənt/	-
•	conduct	/kən dʌkt/	/ kpn.dakt/	-
•	contract	/kənˈtrækt/	/ˈkɒn.trækt/	-
•	contrast	/kənˈtrɑ:st/	/'kɒn.tra:st/	-
•	desert	/dɪˈzɜːt/	/'dez.ət/	-
•	escort	/ɪˈskɔːt/	/'es.ko:t/	-
•	export	/ıkˈspɔ:t/	/'ek.spo:t/	-
•	import	/ɪm pɔːt/	/ˈɪm.pɔ:t/	-
•	insult	/ɪnˈsʌlt/	/'ɪn.sʌlt/	-
•	perfect	/pəˈfekt/	/'p3:.fekt/	/'p3:.fekt/
•	permit	/pəˈmɪt/	/'pɜ:.mɪt/	-
•	present	/prɪˈzent/	/ prez.ənt/	/'prez.ənt/
•	produce	/prə djuːs/	/'prod.ju:s/	-
•	protest	/prəˈtest/	/'prəʊ.test/	-
•	rebel	/rɪˈbel/	/ˈreb.əl/	-

Exercise:

1. Divide the names of countries listed below in the possible categories according to the number of syllables and according to stress pattern.

O = stressed syllable, o = unstressed syllable

Austria, Bangladesh, Brazil, Cameroon, Denmark, Ecuador, Finland, Guatemala, Hungary, Iceland, Italy, Japan, Kenya, Korea, Luxembourg, Mongolia, Mozambique, Netherlands, Slovakia, Niger, Nigeria, Pakistan, Peru, Philippines, Poland, Qatar, Russia, Romania, Senegal, Switzerland, Thailand, Ukraine, Venezuela, Vietnam, Zambia.

Oo =

 $= O_0$

Ooo =

oOo =

= Ooo

00000 =

oOoo =

2. Combine each word with one or more endings listed in this chapter and give stress pattern of your new word. You may need to change or add other letters to the first word. Use a dictionary to help you if necessary.

authoritarian, beautiful, busy, charming, childish, composed, energetic, experienced, elegant, geniality, honest, hysterical, identic, intelligent, lively, personal, polite, powerful, passive, rich, secretive, stylish

example: authoritarian /ˌɔː.θɒr.ɪˈteə.ri.ən/ - authority /ɔːˈθɒr.ɪ.ti/

3. What is the word stress pattern in the individual words listed below? Where did the stress shift in these expressions in comparison to individual words?

acute intelligence, confirmed bachelor, complete ban, exact balance, amazing bargain, assistant clerk

4. These words below have different meaning and pronunciation when they are used as nouns, adjectives or verbs. Read the transcription of these words and identify their word class and meaning. Use these words in your own sentence examples so that their meaning is clear from your sentence example.

/'kon.trækt/

/ın'sʌlt/

/'p3:.mɪt/

/rɪˈkɔːd/

/ˈreb.əl/

/dɪˈzɜːt/

/prəˈtest/

/seg'ment/

/'es.kɔ:t/

/pəˈfekt/

8 Weak Words

Discussing word stress, some words are relatively stronger (more prominent) in naturally connected speech than others. Under certain circumstances, all English words can be stressed, e. g. in a lecture or during a dictation. There are about forty English words that can be pronounced both weakly and strongly in certain conditions, but usually only weak pronunciation is possible in natural, unscripted speech. These words are typically function words, because they do not have meaning on their own. They are necessary for the explanation of the relations between the words in a sentence (i. e. conjunctions, auxiliary verbs, prepositions etc.). Weak words may be pronounced differently in different contexts.

The words with their typical weak pronunciation are (Roach (2009):

1. Articles – different pronunciation before vowels and consonants.

Give me /ðə/ book. /Give me /ði:/ apple.

I bought /ə/ book./I bought /ən/ apple.

2. Some conjunctions.

Bed /ən/ breakfast./It's expensive but I/bət/ don't want it.

3. Possessive pronouns (e. g. his, her, your).

This is /iz/ daughter./There is /ə/ house./Is this /jə/ daughter?

4. Personal pronouns (she, he, we, you), depending on the position in the sentence.

Where did /fi/ buy it?/What did /i/ read?/How many hours have /wi/ lost?/Why do /jə/ think so?

5. Some prepositions (e. g. at, for, from, of, to).

Let's meet /ət/ five o'clock./ She was watching Waiting /fə/ Godot./ She comes /frəm/ Slovakia./ Peter is a friend /əv/ mine./ Let's go /tə/ London next week!

6. Auxiliaries and modals (can, could; have, has, had; shall, should; must; does, do)

You /kən/ do it./ I wish I /kəd/ go home./ I /həv/ never seen such a beautiful dress./ We /fəl/ do the homework./ You /fəd/ study more./ I /məs/ pay the parking ticket./ She /dəz/ her homework every day./ I /du/ the dishes after the dinner.

7. The verb "to be" (am, are, was, were)

I/əm/from Slovakia./ You /ə/from America./ She /wəz/ a teacher./ They /wə/ students.

8. Object pronouns (them, him, her, us)

This is the first time I have ever met /ðəm/./ I bought /ɪm/ a birthday present./ I gave /hə/ the letter from Peter./ They will never catch /əs/.

9. Other words:

- that This is not the woman /ðət/ helped me to find the address.
- than John is stronger /ðən/ a lion.
- as -I will reply $\frac{\partial z}{\partial soon}$ possible.
- some -I want to buy $/s \ge m/books$.
- there /ðə/ is a window in the room.

However, there are situation where both, strong and weak pronunciation, are possible:

a) The end of the sentence (only some words)

I'm looking /fə/ the perfect present./The perfect present is what I'm looking /fɔ:/.

b) Contrasting weak-form words

He is <u>/ðə/</u> King, not <u>/eɪ/</u> king.

c) Coordinated use of prepositions

She is /hɪz/ sister, not /hɜː/ sister.

d) Emphasis

I /[vd/ do my homework.

e) Quotation of a weak-form word

We pronounce "an" before vowel sounds. (here pronounced as /æn/)

Exercise:

- 1. Are the underlined words and expressions weak or strong?
 - a) Peter: I have <u>a</u> book.

Mary: You have <u>a book?</u> Just one?

b) Peter: Was the elevator out of order last week?

Mary: No, it was working.

c) Peter: Is it <u>your</u> dictionary or Peter's?

Mary: The dictionary is <u>his</u>.

d) Peter: Where <u>did</u> she buy the chair?

Mary: She bought it at the flea market.

e) Peter: Is this present for you?

Mary: No, it is from me.

f) Peter: Do you want to study for your exam?

Mary: I don't want to, but I should.

g) Peter: Mary, is it true you were in London last week?

Mary: Actually, I still am.

h) Peter: Mary, there is something I need to tell you.

Mary: Tell me!

i) Peter: Mary, what are you reading about?

Mary: I am reading about the difference between "then" and "than".

j) Peter: How are you today?

Mary: <u>I am</u> very happy.

9 Intonation

Intonation (melody) is the second suprasegmental feature discussed in this practice material. It can be characterized as the audible change in **the pitch** (height) **of the voice**. The pitch is also called the tone (Roach 2009). Intonation has the ability to change the meaning of words or utterances. It makes the speech more comprehensible, as it helps the speaker emphasize the selected parts of speech, or add the missing, unspoken part of information. For the analysis of pitch shift, the listener must consider the typical pitch of the speaker. All speakers have a certain *pitch range* (the highest and the lowest tone they make and use). People usually speak around the lower part of their range, although in certain situations, such as excitement or nervousness, they can use also the higher pitch range without intention. If speakers make *perceptible* changes in pitch with the intention to add new information, intonation is studied by *the suprasegmental phonology*. To indicate the direction of movement, several symbols are used (e. g. /, \, \land and \lor).

Intonation is carried by stressed parts (syllables, words) of the utterance, therefore all suprasegmental features (stress, intonation and rhythm), are closely related and cannot be separated in analysis.

There are several types of **tones** in English and they can be used to express several types of additional information. In English, tones do not change the semantic meaning of utterances, although they can change the meaning of an utterance on a pragmatic level. That means that English is an *intonation language* (Roach 2009).

On the other hand, there are languages (e. g. Mandarin Chinese, Vietnamese, etc.) which are tone languages. This means that using the correct tone is also necessary to convey the correct semantic meaning. In Chinese, for instance, the word "ma" can mean *mother*, *to bother*, *horse*, *to scold* or *it can be an interrogative particle*, depending on the tone of the pronounced word (www.learnnc.org).

The types of tones (Roach 2009):

- I. level no movement in pitch, unnatural and infrequent, e. g. _yes or _no
- **II.** moving changing tones in speech
 - a) simple tone movement in one direction
 - 1. falling changing the tone from a higher tone to a lower one, e. g. \yes or \no
 - 2. rising changing the tone from a lower tone to a higher one, e. g. /yes or /no
 - **b) complex** multiple changes of tone within one stressed syllable
 - 1. *fall-rise* changing the tone from a higher tone to a lower one and then to a higher one again, e. g *vyes or vno*

2. *rise-fall* – changing the tone from lower tone to a higher one and then to a lower one again $\triangle yes\ or\ \triangle no$

The Functions of English tones (Roach 2009)

Falling tones ($yes\ or\ no$) are considered neutral in statements or answers. They are used to express finality or agreement.

Example:

John: Do you live in London?

Mary: \no (*There is nothing else to add, the answer is complete.)

Rising tones (/yes or /no) are typical for questions, or to indicate continuance in speech.

Example:

John: Mary?

Mary: /yes. (*How can I help you?)

John: Have you got a dictionary?

Mary: /n (*Do you need anything else?)

John: And a pair of scissors?

Mary: /yes (*Why do you ask me?)

John: Can I borrow it from you?

Mary: \yes (*This part of the answer is complete.) Go to my <u>office/</u> (*The instruction is not complete.)

John: /yes (*And then?)

Mary: Open the drawer on my desk/ (*The instruction is still not complete.)

John: /yes (*And then?)

Mary: You will find it under the cello tape. (*The end of instruction.)

A rising tone is also used in making lists, when the tone rises when listing all items except the last one, and then it falls to express finality.

Example:

John: What animals did you see in the zoo?

Mary: I saw a tiger/ a lion/ an elephant/ and a crocodile\.

A rising tone is often used instead of the falling tone by teenagers for no reason even in definite answers; consequently they usually confuse and annoy their listener. This type of use of rising tones is called uptalk or upspeak.

Fall-rise tones (*vyes or vno*) are typical for "limited agreement" or "reservations" in conversation.

Example:

John: Do you like /strawberries?

Mary: \vee yes (*She likes strawberries, but she probably does not eat them every time she is offered.)

Rise-fall tones (Ayes or Ano) – express strong approval/disapproval or surprise

John: Do you like strawberries?

Mary: ∧no (*She is allergic to them.)

Level tones (_yes or _no) are usually unnatural in naturally connected speech, they are used to express routine questions and answers, or boredom.

Example:

John: Have you read the new book?

Mary: _no

John: Have you seen the new film?

Mary: _no

John: Have you been to the new restaurant?

Mary: _no (*John is insistent in asking the questions, Mary is not interested in conversation.)

Functions of intonation (Roach 2009)

The presented summary of intonation types and the simplified examples made to express the basic types of intonation in simple conversations are usually not the only type of utterances. People speak in more complicated structures and intonation can convey information which does not have to be explicitly said, but can be found in conversation. In complex utterances, intonation has complex functions. The functions are clearly defined, but at the same time, they can overlap in phonological analysis.

The primary types of complex intonation functions (Roach 2009):

- 1. **Attitudinal** function expresses emotions and attitudes of the speaker towards the topic, e. g. happiness, anger, boredom etc. This complex function of intonation is closely related to the primary function of intonation. This type of intonation requires the knowledge of the speaker's typical, natural intonation before its analysis.
- 2. Accentual function emphasizes certain parts of utterances in order to attract to focus the attention of the listener towards what information the speaker finds the most important. The word accent is in this case related to an alternative name for word stress the accent (in Roach 2009 and this material, the word accent is related to the regional variety of pronunciation). Accentuating certain information can be achieved by changing the word order.
- 3. **Grammatical** function is primarily used either to complement or to substitute the grammatical structure used in the utterance. It is also used in spoken discourse to substitute punctuation, to segment longer parts of utterances to smaller units and to make utterances more comprehensible.
- 4. **Discourse** function is used to link new information towards the context of the speakers by means of intonation.

Specific examples of intonation functions

- 1. The attitudinal function of intonation
 - a) Fall tones

Definiteness: This is $my \setminus book$

b) Rise tones

General questions: Do you speak /English

Listing: I speak /English, /German, /French and \Spanish

Continuation: I have a /dictionary (*and the dictionary is...)

Encouraging: You will pass the /test

c) Fall-rise tones

Uncertainty: You will pass the test

Requests: *Did you vbuy it?*

d) Rise-fall tones

Surprise: You ∧won

2. Accentual function of intonation

Regular word order: I am laughing with him.

Accentuating word order: (He is not who I am laughing at.). He is who I am laughing \with.

I have two \apples.

I have \two apples.

I bought the English \dictionary.

I did not buy the \Italian dictionary. I bought the \English dictionary.

We step in that room in every *Monday.* (*We enter the room)

We \step in that room every Monday. (*We tap dance in the room)

3. The grammatical function of intonation

Punctuation: *I have a /sister, who lives in London.*

Making boundaries: *Let's /eat*, *grandma!*

Let's eat \grandma!

Subordination: The /sister, who lives in /Italy, came to \visit us.

Grammar substitution: *It is \raining* (compare to *Is it /raining*)

Questions: Do you live in /England? Have you seen that /film?

Wh- questions: Where do you \live? Who wrote that \book?

Question tags: You like \London, \don't you?

You like *London*, *don't you?* (*Confirming the information)

4. The discourse function of intonation

John: Did you like \that book? (*that – both the speakers know it)

Mary: *I do not know, \she did not give \it to me yet.* (*she – not present there)

John: \He likes to keep her \busy, these \days. (*he – the speakers know him)

(*busy – an unknown activity)

Mary: /Yes, \your sister has to study hard for her other exams. (*your sister =

she)

(*busy = studying)

(*he – her professor)

Attention focusing: I have an \apple. (*stress of the most important word)

Unexpected information: *I like the chocolate with \milk. I like the chocolate with \chilli.*

(*milk – a typical ingredient

(*chilli – an unusual ingredient)

Subordination: If you /want, when we come /home, we can watch your favourite

 $\mbox{\ensuremath{movie}}.$

Behaviour regulating intonation function is, on the opposite of the attention focusing intonation function, the intonation function which can be primarily observed in asymmetrical communicative situations (the communicative partners are not equal). In such situations one communicative partner can challenge, question, encourage the other communicative partner (doctor-patient, teacher-student etc.). In this type of communication, intonation helps the listener to provide the expected answer. Compare:

John: Did you study /yesterday?

Mary. $\No.$

Teacher: *Did you study /yesterday?*

Mary: /Yes.

Exercise:

1. Suggest the intonation in this conversation from the play *Pygmalion* (G. B. Shaw). The stage notes will help you to identify the speaker's attitude.

THE DAUGHTER. Do nothing of the sort, mother. The idea!

THE MOTHER. Please allow me, Clara. Have you any pennies?

THE DAUGHTER. No. I've nothing smaller than sixpence.

THE FLOWER GIRL [hopefully] I can give you change for a tanner, kind lady.

THE MOTHER [to Clara] Give it to me. [Clara parts reluctantly]. Now [to the girl] This is for your flowers.

THE FLOWER GIRL. Thank you kindly, lady.

THE DAUGHTER. Make her give you the change. These things are only a penny a bunch.

THE MOTHER. Do hold your tongue, Clara. [To the girl]. You can keep the change.

THE FLOWER GIRL. Oh, thank you, lady.

THE MOTHER. Now tell me how you know that young gentleman's name.

THE FLOWER GIRL. I didn't.

THE MOTHER. I heard you call him by it. Don't try to deceive me.

THE FLOWER GIRL [protesting] Who's trying to deceive you? I called him Freddy or Charlie same as you might yourself if you was talking to a stranger and wished to be pleasant.

THE DAUGHTER. Sixpence thrown away! Really, mamma, you might have spared Freddy that.

(G. B. Shaw: Pygmalion, Act 1)

- 2. Read these short idiomatic expressions. Does the voice go up on down on the last word? Indicate the tonic syllable. Notice how the intonation is carried by different words of the sentences, even if they contain the same words.
 - a) I could not agree with you more.
 - b) Don't ask me!
 - c) I ask you!
 - d) Would you believe it?
 - e) I would not bet on it.
 - f) Don't blame me.
 - g) I don't blame you.
 - h) Break a leg!
 - i) Let it go.
 - j) Less is more.
 - k) What a life!
 - l) If looks could kill...
 - m) Good Lord!
 - n) If you don't mind.
 - o) Don't mind me.
 - p) I wouldn't mind.
 - *q)* That's all I need.
 - r) It is the same old story.

10 Rhythm

Rhythm in general can be defined as a relative regular occurrence of events in the environment or in nature, e. g. heartbeat, changes of seasons or day/night changes. Roach (2009) views rhythm as a suprasegmental feature, because it can change the meaning of utterances.

In naturally connected English, rhythm is *stress-timed*, which means the relatively regular occurrence of stressed syllables, irrespective of the occurrence of unstressed syllables between them.

Example (Roach 2009: 107):

1 2 3 4 5

'Walk/'down the/ 'path to the/ 'end of the ca/'nal

The smallest unit of rhythm is **a foot**, beginning with the stressed syllable including all the following unstressed syllables. The next stressed syllable belongs to the next foot.

Rhythm can be observed only in the longer parts of the text than one syllable, and it is best demonstrated in sentences. This example shows that individually stressed syllables in the sentence are not equally prominent (see Chapter 7 for prominence). The strongest syllable in the sentence carries sentence stress that can usually be found at the most important word in the sentence according to the speaker. Sentence stress also moves so that the two stressed syllables are not in immediate consequence, or follow the rhythmical pattern of the sentence.

Rhythm is also related to speakers and the type of text they deliver – a poem is read in a more rhythmical way than the excited blabbering of the speaker. English is usually very rhythmical (changes of the stressed and unstressed syllables with relative regularity), which is achieved by the change of the rhythmical pattern of multiword expressions when necessary. The change of stress is called stress-shift.

Examples:

'machine operator – ma 'chine

'exchange rate – ex 'change

'review committee – re 'view

11 Other Aspects of Connected Speech

Phonemes in connected speech differ from ideal ones because they are not produced in isolation but on the contrary, the phonemes influence each other. Audible text in naturally connected speech carries other aspects that change the typical features of certain phonemes. On the other hand, they do not change the meaning of words. This is primarily the result of the economic behaviour of the human body, trying to save energy in releasing air in the process of articulation. Assimilation, coarticulation, and linking belong to non-suprasegmental aspects of connected speech.

Assimilation

Assimilation in connected speech results in the changes of characteristic features of phonemes. The ideal phoneme can change under the influence of the previous phonemes (*progressive assimilation*) or the following phoneme (*regressive assimilation*). The degree of changes depends on the speed of speech – the slower the speech, the more careful the pronunciation. Primarily, assimilation is observed on consonants on the borders of words or syllables. Consonant sounds do not disappear, they just change their quality.

Roach (2009) identifies three basic types of assimilation:

- 1. according to the manner of articulation
- 2. according to the place of articulation
- 3. according to the voicing

Assimilation of manner is based on the simplification of pronunciation of consonants so that the obstruction to the air flow is the smallest, e. g. plosive articulation changes to the fricative, etc., e. g, in the expression hot food, the final /t/ changes to a dentalized /t/ (instead of plosive) followed by a dental /d/.

Assimilation of place of articulation is observed on consonants pronounced by different sets of articulating organs, e. g. if the first consonant is alveolar (see Appendix 6) and the other one is not, e. g. a hot plate. The alveolar /t/ changes to /p/, so the pronunciation changes to a hop plate etc.

Assimilation of voice is based on the changes of the voiced (lenis) consonants to voiceless consonants (fortis) or vice versa, depending on the quality of the second consonant, e. g. hot dog – the final /t/ changes to /d/, e. g. /hod dog/; or a rude teacher – the final /d/ changes to /t//ru:t teacher/.

Elision

Elision can be characterized as the disappearance of certain sounds in specific conditions in casual rapid speech. The sounds are deleted, there is zero articulation. There are these types of coarticulation:

- 1. Loss of a weak vowel after /p/, /t/ or /k/, e. g. persistence, kaleidoscope, taboo, etc.
- 2. A weak vowel + $/\eta$ /, /r/ or /l/ becomes a syllabic consonant, e. g. *tenacious, perhaps, polite, etc.*
- 3. Simplification of consonant clusters, e. g. helped them, corrupts, retract statement, etc
- 4. Loss of final /v/ in of before consonants, e. g. puddle of mud, glass of water, etc.

Linking

Linking is characterized as the essential feature of connecting the speech into a fluent utterance. In BBC pronunciation, primarily the sound /r/ is used to link words together, even if the independent words linked together do not end or start with the sound /r/ – there is no reason to pronounce the sound /r/ between the words.

Linking is characterized as the essential feature of connecting the speech into a fluent utterance. In BBC pronunciation, primarily the sound /r/ is used to link words together, even if the independent words linked together do not end or start with the sound /r/ – there is no reason to pronounce the sound /r/ between the words.

There are two ways of linking the words together:

- 1. reading the letter "r", if it is at the end of the first word, and the second word starts with a vowel sound e. g. *our aunt, etc*.
- 2. intrusive /r/ pronouncing the/ r/ sound if there is no letter "r" in the independent words, e. g. *agenda A*, *etc*.

Exercise:

1. Identify as many different aspects of connected speech (primarily elision, coarticulation and assimilation) in the following original text based on English collocations (Oxford Collocations Dictionary for Students of English 2009):

John is a student of graphic design with black mane and cleft chin. He received a gift voucher for a day in a training combat zone. John wanted to prove he was not the young kid anymore, but a sharp nail. He took his modern gas vehicle and with great zeal wrapped a tight bandage around his left knee and when he arrived at the centre, he closely studied

the basic guidelines written in broad terms and identified his close kin in case of an acute disease. He greeted his fellow fighters with a slight nod and John saw they were a violent mob. He also heard a malicious rumour that the mobsters had killed all intelligent life in the near surroundings. John managed to make some brilliant catches at first, but shortly after he saw he was not a good fit for such sport. Suddenly he fell on the ground and could not feel his hard palate. He closed the deadbolt lock with a key and crawled to the nearest camp bed and with a renewed focus called his best friend for help. After the fight he made the great resolution to never fight again and celebrated the survival of hard times with a large pizza, cheese sandwich and sweet grapes. With a renewed focus he promised to improve his graphic design skills.

- 2. Identify the sentence stress (both primary and secondary) in these idiomatic expressions:
 - a) Absence makes the heart grow fonder.
 - b) There's no accounting for taste.
 - c) Did she leave? Like bat out of hell.
 - d) The battle lines are drawn.
 - e) Beauty is only skin deep.
 - f) It is the best thing since sliced bread.
 - g) All bets are off.
 - *h)* A bird in the hand is worth two in the bush.
 - *i)* Birds of feather flock together.
 - *j)* Charity begins at home.
 - *k)* He who laughs last laughs the longest.
 - l) Look before you leap.
 - *m)* The left hand doesn't know what the right hand's doing.
 - n) You can't make an omelette without breaking eggs.
 - o) Rome wasn't built in a day.
- 3. Link the following expressions by /r/ sound while reading loudly. Identify, whether the /r/ is linking or intrusive:

- a) armada absence
- b) star array
- c) teacher education
- d) her eyes
- e) alpha and omega
- f) America in close up
- g) banana island
- h) antenna effectivity
- i) Centre Alpha
- *j)* charisma etymology
- k) Commedia Americana
- l) Encyclopaedia universalis
- m) Delta airlines

4. Identify the stress changes in the expressions

- campaign campaign manager
- award award ceremony
- design design consultant
- success success story
- degree degree angle
- *supply supply chain*
- appeal appeal procedure
- account account manager
- *defence defence policy*
- return return ticket
- police police officer

- control control panel
- report report writer
- hotel hotel restaurant
- appearance appearance money

Conclusions and Recommendations

You have just finished reading the practice material *A Practical Introduction to Pronunciation and Transcription*. The aim of the material was to provide an essential theoretical insight into phonetics and phonology, as formulated by Peter Roach in his work *English Phonetics and Phonology* (2009). The theory was accompanied with the collection of exercises supporting the provided theory, and practically showing the importance of the correct sound production. Incorrect pronunciation can cause changes in the meaning of pronounced words. The exercises were formulated on the basis of existing pronunciation courses used by different learners of English.

For readers interested in more pronunciation exercise, I would like to recommend some material which could be useful in their journey towards better pronunciation and communication.

For more information on the latest phonological research and development:

https://www.internationalphoneticassociation.org/

For a virtual transcription keyboard: by hovering over the symbols with the cursor, you can get closer description of the phonemes, as the keyboard also provides the symbols for a very narrow (detailed) transcription.

The personal webpage of Peter Roach:

http://www.peterroach.net/english-phonetics-and-phonology.html

The online transcription keyboard; by hovering the cursor over the symbols of the full IPA alphabet, the closer characteristics of phonemes will appear:

http://ipa.typeit.org/full/

For checking the meaning of the words and also the phonetic transcription and listening to word pronunciation:

http://dictionary.cambridge.org/

For minimal pairs, homophones and homographs collected by computerized research, the website of John Higgins:

http://myweb.tiscali.co.uk/wordscape/wordlist/minimal.html

KEY TO THE EXERCISES

Chapter 1

Ex. 2:

- black = 51, 4s
- tall = 41, 3s
- right = 51,4s
- should = 6l, 3s
- knives = 61, 5s
- queen = 51, 4s
- thing = 51, 3s

- where = 51, 3s
- subtle = 51, 4s
- pneumonia =91, 9s
- psychology = 101, 9s

Ex. 3:

tin, table, hat, sixty, wife, every, take, what, intelligent, thing, cheese, weather, birthday, old, hour, phonetics –

Ex. 4:

- /mi:t/ meet, meat
- /seil/ sail, sale,
- /si:/ see, sea
- $/\sin/-\sin$, sun
- /steə/ -stare, stair
- /sti:l/ steal, steel
- /meɪd/ maid, made
- /nju:/ new, knew
- /daɪ/ die, dye

- /teɪl/ tale, tail
- /wi:k/ weak, week
- /red/ red, read (past tense of the verb to read)
- /pleɪn/ plain, plane
- /pi:s/ peace, piece
- /wan/-one, won
- /dʒi:nz/ jeans, genes
- /aʊər/ hour, our
- /flavər/ flower, flour

Ex. 5:

Last august, I walked bye the bus stop maid of glass and steal. I saw an arrow with an announcement tide to the mettle witch pointed to the whole in the ground. There was also a mail cellar with cart with different types of beats and some serial snacks. The celling mail told me that everything that he did not cell yesterday was waisted.

Correct words: August, by, made, steel, tied, metal, which, hole, male, seller, beets, cereal, selling, male, sell, wasted

Chapter 3

/ı/ and /i:/

Ex. 1:

police, leave, pizza, niece, people, nominee

Ex. 2:

Liz: Where did you eat your **dinner** yesterday **evening** with Jill?

Peter: I had pizza and Jill had **spaghetti** in the new **Italian** restaurant.

Liz: Did you like the **meal**?

Peter: The meal was not good and some **thief** stole my wallet as we were leaving for the **theatre** to see the new play. Instead, we spent the night at the **police** department.

Liz: What a **pity!** Next time try some **Japanese!**

Ex. 3:

a) litre, b) leaking, c) scheme, d) lead, e) grin

/æ/ and /e/

Ex. 1:

a) medley, b) flax, c) handymen, d) reddish, e) Kenyan

Ex. 2:

/æ/ – head, back, abdomen, ankle; /e/ – neck, chest, leg, instep, elbow

Ex. 3:

- a) I saw some **chessmen** playing chess.
- b) The **cameraman** was filming his first film.
- c) The **mailman** delivered my parcel.
- d) Do you like the new film about the brave **firemen** from New York?
- e) The scientist published an article about the Neanderthal family of cavemen.

/v/ and /u:/ Ex. 1: suit, pool, could, looker Ex. 2: bull, bush, full, pull, push, sugar Ex. 3: blue, fool, school, scooter, shoe, soup, true Ex. 4: a) book, b) who, c) chewing d) put, e) soup /p/ and /p:/Ex. 1: a) bored, b) cawed, c) caught, d) watt, e) soared Ex. 2: Welcome to our house, Aunt Paula. This is my daughter sitting in the corner. The dog is sitting on the wooden floor next to her. There is a chocolate on the table and a shoe box under the piano. I bought them both in a duty free shop during our holiday in Portugal because I thought they were comfortable and gorgeous. Now it is half past three and my husband comes home at four. I am going to boil some water for coffee. The clock is ticking! $/\Lambda$ / and /a:/ Ex. 1:

Ex. 2:

a) double, b) calf, c) brother

 $/\Lambda$ – bus, cup, mother, number, umbrella, uncle

/a:/ – branch, dramas, karmas, psalms, shark

Ex. 3:

Last **Monday** my **mother** was waiting for me after **class** in **front** of my **dance** school. Usually I go home by **bus**. We were going to buy some **tomatoes** in our local **supermarket** when my **aunt** called.

We did not **answer** because we were **running** out of time. I had to study **maths** for Tuesday. I also bought some water **colours** for the painting I am making for my **brother**. It is his birthday next **month**.

/3:/

Ex. 1:

/3:/ - circle, concert, fir, furry, further, herd, insert, mercy, occurred, recurred, stirred, sturdy, urban, word

 $/\Lambda$ – blood, summon

/e/ – secular, swell

/ɔ:/ – caught, forced, four, horse, mortal, pall

Ex. 2:

Berta: It was Jane's birthday last Thursday, I heard today at work in the morning.

Bern: Will you buy her a present? Those freshwater **pearl** earrings, or do you **prefer** the necklace with the **circular** pendant?

Berta: I will leave the work early and I will inform you.

Bern: Shall I buy her also a **dessert**?

Berta: Buy thirty muffins for all and for **thirst** some water.

Ex. 3:

a) sturdy, b) turf, c) circular, d) sermon, e) urban

/ə/

Ex. 1:

The English h/ə/ve no respect f/ə/ thei/ə/ language, /ə/nd will not teach thei/ə/ childr/ə/n t/ə/ speak it. They spell it so abomin/ə/bly th/ə/t no man c/ə/n teach himself what it sounds like. It is impossible for /ə/n Englishm/ə/n to op/ə/n his mouth without making s/ə/me oth/ə/ Englishm/ə/n hate /ə/ despise him. Germ/ə/n /ə/nd Spanish are /ə/ccess/ə/ble t/ə/ foreign/ə/s: English is not c/ə/cess/ə/ble even t/ə/ Englishm/ə/n. Th/ə/reform/ə/r Engl/ə/nd needs t/ə/day /ə/n en/ə/getic ph/ə/netic enthusi/ə/st: that is why I h/ə/ve made such /ə/ one th/ə/ hero /ə/f a pop/jə/l/ə/ play.

(From Preface, G. B Shaw – Pygmalion)

Ex. 2:

/ə/ bag /ə/f sweets

/ə/ barrel /ə/f beer

/ə/ basket /ə/f fruit /ə/ flask /ə/f hot water

/ə/ bottle /ə/f water /ə/ jar /ə/f pickles

/ə/ box /ə/f cereals /ə/ jug /ə/f lemonade

/ə/ bowl /ə/f soup /ə/ mug /ə/f hot chocolate

/ə/ bucket /ə/f water /ə/ pack /ə/f cards

/ə/ can /ə/f soup /ə/ pot /ə/f soup

/ə/ carton /ə/f milk /ə/ sack /ə/f potatoes

 $\frac{1}{2} \cos \frac{1}{2} \sin \frac{1}$

/ə/ crate /ə/f apples /ə/ tube /ə/f toothpaste

/ə/ cup /ə/f coffee /ə/ tub /ə/f ice cream

Chapter 4

/19/ and /eə/

Ex. 1:

a) beer, b) tears, c) stairs, d) bare, e) airy, f) rare, g) hear, h) pears, i) Claire, here, j) comparing

Ex. 2:

a) ear, b) steer, c) hair, d) fear, e) pier

/eɪ/ - /aɪ/ and /ɔɪ/

Ex. 1:

One day in Jul/aı/, a b/ɔɪ/ saw a pl/eɪ/ne fl/aɪ/ing in the sk/aɪ/. The pl/eɪ/ne was very h/aɪ/. He p/ɔɪ/nted at the pl/eɪ/ne and shouted in a h/aɪ/ v/ɔɪ/ce: "That pl/eɪ/ne is gr/eɪ/t!" He enj/ɔɪ/ed the fl/aɪ/ght and wanted to b/aɪ/ one as well. Then the r/eɪ/n c/eɪ/me. The b/ɔɪ/ ran into the house and put some cr/eɪ/ons and p/eɪ/per on the t/eɪ/ble. The drew /eɪ/ght pl/eɪ/nes and spent a lot of t/aɪ/me tr/aɪ/ing to m/eɪ/ke them perfect. When his parents c/eɪ/me home, th/eɪ/ brought him a new g/eɪ/me with pl/eɪ/nes.

Ex. 2:

/eɪ/ - plane, great, rain, came, crayons, paper, table, eight, make, game

/aɪ/ - July, flying, sky, high, flight, buy, time, trying

/ɔɪ/ - boy, pointed, voice

Ex. 3:

buyer, goer, higher, lower, mower, payer, player, slower

/ev/ and /a υ /

Ex. 1:

How to make a perfect English **sound**? At first, you must speak **slowly** and your **mouth** cannot be **closed**. You should speak **loudly** and clearly. Some **vowels** and consonants are made, when your lips are round. If you **found** this instruction difficult, there are **videos** which **show** you **how** to do it.

Ex. 2:

a) lost, b) tall, c) cost, d) show, e) mouse

Chapter 5

/p/ and /b/

Ex. 1:

silent /p/ – pneumonia, psychology, receipt

silent /b/ – bomb, climb, comb, debt, dumb, doubt, lamb, limb, subtle

Ex. 2:

Pam: Hello, Barbara! My cab was late! Did I miss the happy couple?

Barbara: No, the **bride** and the groom have not arrived yet.

Pam: Great! Let's wait at the **back**, under the **palm**.

Barbara: The weather is so **balmy** today. I should have brought my **cap**.

Pam: The **peachy** one? It would look lovely on the **beach**.

Barbara: What about that **pack** of children on the **beach**?

Pam: Let's hope they will not spoil the wedding. It is the **bride's pride!**

Ex. 3:

according to the criterion of aspiration, the odd words are:

a) spot, b) pot, c) Pam, d) pin, e) stop

/t/ and /d/

Ex. 1:

On Saturday morning I decid/id/ to go to the zoo. After I had finish/t/ my breakfast I brush/t/ my teeth, wash /t/ the dishes and lock/t/ the door. I walk/t/ to the bus stop and when I realise/d/ I missed/t/ the bus. I called/d/ my friend, because I want/id/ to visit him. Unfortunately, he stud/i:d/ for his exam all night and need/id/ to sleep. I chang /t/ my plans and walk/t/ to the nearest park. I listen/t/ the music and enjoy/d/ the beautiful weather.

Ex. 2:

- a) tip, b) team, c) till, d) tab, e) tab, f) tear, g) great, h) letter, i) insight, j) betting
- Ex. 3: the criterion for these words are the silent /t/ or /d/
 - a) handkerchief, b) brittle, c) Wednesday

/k/ and /g/

Ex. 1:

a) cherry, b) city, c) cell

Ex. 2:

assign (5 S), campaign (7 S), champagne (7 S), cologne (6 S), design (6 S), disciple (8 s), fascinate (8 S), feign (4 S), fluorescent (10 S), foreign (5 S), gnat (3 S), gnome (4 S), muscle (4 S), reign (4 S), resign (6 S), scene (3 S), scent (4 S), scissors (5 S), science (6 S), sign (4 S)

Ex. 3:

✓	a dozen of e/g/s	✓	a /k/ouple of apri/k/ots
✓	ice/k/ream /k/ones	✓	a pump/k/in pie
✓	a pa/k/ of /k/arrots	✓	a /g/allon of mil/k/
✓	a /k/ilo of su/g/ar	✓	brea/k/fast/s/ereals
✓	a /k/an of /k/orn	✓	bo/k/s of /tʃ/o/k/olate

/s/ and /z/

Ex. 1:

boys, bugs, cheese, dogs, erase, exercise, fingers, flowers, hose, legs, miss, nose, please, pigs, rose, sunrise

Ex. 2:

Miss Susan: Ms. Sanders, excuse me!

Ms Sanders: Miss Susan! I am busy.

Miss Susan: I saw **Bruce** on his **knees**. He slipped on a **piece** of **ice**.

Ms Sanders: Did he break my **precious** Chinese **vase**?

Miss Susan: He was sitting at the desk, when he had to rise to answer the mobile device in the

next room.

Ms Sanders: Tell me the rest of the story at **once**!

Miss Susan: The **Chinese** vase is in one **piece**.

/ʃ/ and /3/

Ex. 1:

a) allusion, b) confusion, c) measure, d) azure, e) delusional

Ex. 2:

a) /(f/, b)/(3/, c)/(3/, d)/(f/, e)/(3/, f)/(3/, g)/(f/, h)/(f/, i)/(3/, j)/(f/, e)/(3/, g)/(f/, h)/(f/, i)/(3/, j)/(f/, e)/(g/, e)/

/tf/ and /d3/

Ex. 1:

a) chronology, b) Jacques, c) station

Ex. 2:

Last **June**, my sister visited a **Russian** exhibition in a German village. She **checked** all the necessary information in the brochure. She wanted to see some **pictures**, but only the **exposition** of marble sculptures was open. The **temperature** in the museum was similar to one in **fridge**. She had to wear long **jeans** and a warm **jacket**. In the **future** she wants to see a gallery in the **Czech** Republic.

/f/ and /v/

Ex. 1: a) calves, b) Louvre, c) vocal, d) vine, e) leaves, f) safe, g) rival, h) veil, i) shelf, j) ferry

/θ/

Ex. 1:

a) thought, b) truce, c) half, d) thin, e) mitt, f) mouth

Ex. 2:

Reporter: **Gareth**, congratulation for your win in **triathlon** here in **Perth**. Tell me the **truth**, how did you feel, when you were on the **seventh** position only **three** minutes before the end?

Gareth: Well, I was **thirsty** and my **thigh** was sore so tried my best.

Reporter: Is it **thrilling** to win such important contest?

Gareth: Yes, I will celebrate with **both** of my brothers tonight.

Reporter: Yes, the **youth** must celebrate. What would you tell **other** triathlon **enthusiasts**?

Gareth: Well, it takes a lot of sacrifice and you will never become **wealthy**.

Reporter: And when will you head back to the **North**?

Gareth: On **Thursday**.

Reporter: **Thank** you for the interview.

/θ/

Ex. 1:

a) booze, b) load, c) bathe, d) den

Ex. 2:

Last **month**, Beth Daniels needed to call her **mother**. She found the closest telephone **booth** and made the phone call. When she wanted to open the door, she realized the door was blocked by an enormous pile of **feathers**. She started **breathing** heavily and **bathing** in her own sweat. She tried to open the door the **other** way but she only made her **clothes** very dirty. It just was not **worth** it! She **loathes** always **bothering** some **other** people so she was waiting patiently. Next time she would **rather** check her mobile **thrice**, **than** leave her house **without** it!

/h/

Ex. 1:

exhaust, ghost, heir, honest, honour, hour, vehicle, rhyme

Ex. 2:

a) h-, b) h-, c) wh-, d) h-, e) wh-, f) h-

/w/ and /v/

Ex. 1:

a) vet, b) velar, c) worse

Ex. 2:

a) veal, b) wine, c) viper, d) vacs, e) wane, f) vest, g) vet, h) vane, i) verse, j) wail

/j/

Ex. 1:

beautiful, Europe, interview, new, student, yacht, yell, university, use, yak, yet

Ex. 2:

a) jogging, b) young, c) jasmine

Ex. 3:

a) /j/, b) /j/, c) /dʒ/, d) /j/, e) /dʒ/, f) /j/, g) /j/, h) /dʒ/, i) /j/

/m/ and /n/

Ex. 1:

autumn, column, condemn, damn, hymn, solemn

Ex. 2:

Last summer, Ann and Dan from Belgium visited Campania in Italy. They enjoyed the view from Vesuvius and the following day they admired the beautiful murals in Pompeii. On Sunday they decided to travel by the local trains to Naples to visit the famous Archaeological Museum. At lunchtime, they are sandwich in the June sun. In the evening they swam in the swimming pool at their hotel. They took the time for dinner with their friends, the real Neapolitans. Someday, they want to visit them again!

/**ŋ**/

Ex. 1:

- a) Ha/n/over, b) to/ŋ/gue, c) rui/n/s; Dubli/n/, d) lo/ŋ/g; fa/ŋ/gs/, e) si/n/ers, f) mou/n/tai/n/s, g) doi/ŋ/g;
- h) E/ŋ/glish; ki/ŋ/g, i) everythi/ŋ/g, j/ robi/n/; wi/ŋ/g

Ex. 2:

the criterion is the regular occurrence of the following /k/ sound after the phoneme $/\eta$ /

a) sing, b) wink, c) wing, d) ping

/1/

Ex. 1:

April, Brazil, cancel, casual, fingernail, muscle, pencil, school, tutorial, usual, wall, whale

Ex. 2:

Alaskan zoos are very different to the ones in Florida. The animals do not only live in welded cages, like **calves** or snowy **owls**, but they also live in aquariums, like whales or **salmons**. The **folk** visiting the zoos know that the animals need to stay **calm**. **Should** some celebrity with paparazzi come, the zoos always call them first and ask for **half** an hour to **talk** about the rules, which are also written on the **chalkboard** behind the **girl** selling the tickets.

On the other hand, some exotic birds in Florida zoos like flying around the **palms**; some of them sit neatly as children in school. Animals like lions **walk**, some **crawl**, like large snails or crocodiles. If you visited any of the two types of zoos, you **would** see that the animals are all equally beautiful.

/r/

Ex. 1:

b*ane – brain	p*ies – prise
b*eef – brief	*itch – rich
b*itten – britain	*isle – rile
b*ooze – bruise	*owes – rows
k*iss – chris	sch*eme – scream
c*all – crawl	*eye – rye
k*ate – crate	st*ate – straight
c*owed – crowd	t*ailor – trailer
d*aft – draught	t*oo – true
g*o-grow	*apt – rapt

Ex. 2:

a) arrive, b) bland, c) raw, d) broom, e) roots, f) mislead, g) lake, h) brush, i) berries, j) correct

Ex. 3:

hairy boy, near encounter, hair dryer, year of a dragon, more art

Chapter 6

Ex. 1:

one syllable words: base, cause, glove, life, pole, rage, snake, spoke, tongue, yelled

Two syllable words: actor, after, atom, dreaming, mistake, pretend, private, rotate, sentence, silent, spider, thoughtful, zero

Three syllable words: bakery, graffiti, hideous, industry, poetry, punishment, signature, syllable, transformer, trivial

Four syllable words: celebration, immature, miserable, necessary, semicircle, stimulation, violation

Ex. 3:

coast – ghost, green – clean, yes – chess, twenty – plenty, marry – cherry, truth – tooth, well – shell, vine – shrine

Chapter 7

Ex. 1:

Oo = / `den.ma:k/; / `fin.lənd/; / `ken.jə/; / `ais.lənd/; / `pəv.lənd/; / `kʌt.a:/; / `rʌʃ.ə/; / `tai.lænd/; / `pəv.lənd/; / `krt.a:/; / `rʌʃ.ə/; / `tai.lænd/; / `pəv.lənd/; / `krt.a:/; / `rraf.ə/; / `tai.lænd/; / `pəv.lənd/; / `krt.a:/; / `rraf.ə/; / `tai.lænd/; / `tai.lænd/

oO = /brəˈzɪl/; /dʒəˈpæn/; /niːˈʒeər/, /pəˈruː/; /juːˈkreɪn/; /ˌvjetˈnæm/

Ooo = /'ps.tri.ə/; /'ek.wə.də:r/; /'hʌŋ.gər.i/; /'ɪt.əl.i/; /'lʌk.səm.bɜ:g/; /'neð.ə.ləndz/; /'fɪl.ɪ.pi:nz/; /'swɪt.sə.lənd/; /'zæm.bi.ə/

oOo = /ka'ri:.a/

ooO = / bæg.glo'def/; / kæm.o'ru:n/; /mov.zæm'bi:k/; /pa:.kr'sta:n/; / sen.r'go:l/

ooOo= / gwa:.tə'ma:.lə/; / ven.ı'zweı.lə/

oOoo = /mon 'gəv.li.ə/; /slə 'væk.i.ə/; /naı 'dʒıə.ri.ə/; /ru 'meɪ.ni.ə/

Ex. 2:

 $\label{eq:control_problem} $$ \bigu:ti/ > \bigu:ti.fel/; \bigu:t$

```
/pə'laıtnəs/; /'pavə.fəl/ > /'pavə.ləs/; /'pæs.ıv/ > /pæs'ıv.ı.ti/; /rıtʃ/ > /'rıtʃ.nəs/; /'si:.krə.tıv/ > /'si:.krət/; /'staı.lıʃ/ > /staıl/
```

Ex. 3:

```
acute intelligence - a'cute > 'acute intelligence

confirmed bachelor - con'firmed > 'confirmed bachelor

complete ban - com'plete > 'complete ban

exact balance - e'xact > 'exact balance

amazing bargain - a'mazing > 'amazing bargain

assistant clerk - a'ssistant > 'assistant clerk
```

Ex. 4:

Example sentences:

/'kpn.trækt/ (n.) The contract between the business partners was signed last week.

/m'sʌlt/ (v.) You insult my intelligence.

/'pa:.mit/ (n.) I obtained my residence permit when I fulfilled all conditions.

/rɪˈkɔːd/ (v.) Do you record the lecture?

/'reb.əl/ (n.) They nicknamed him Rebel-Without-A-Cause.

/dɪˈzɜːt/ (v.) The soldiers mustn't desert the battle field.

/prəˈtest/ (v.) The workers protest against bad working conditions.

/seg'ment/ (v.) The teachers segment the information according to the abilities of their students.

/'es.kɔ:t/ (n.) The thief arrived with the police escort.

/pəˈfekt/ (v.) Peter needs to perfect his English, if he wants to work in London.

Chapter 8

Ex. 1:

weak words – **strong words**

a) Peter: I have a book.

Mary: You have a book? Just one?

b) Peter: Was the elevator out of order last week?

Mary: No, it was working.

c) Peter: Is it *your* dictionary or *Peter's*?

Mary: The dictionary is his.

d) Peter: Where did she buy the chair?

Mary: **She** bought it at the flea market.

e) Peter: Is this present for you?

Mary: No, it is **from** me.

f) Peter: Do you want to study for your exam?

Mary: I don't want to, but I **should**.

g) Peter: Mary, is it true you were in London last week?

Mary: Actually, I still am.

h) Peter: Mary, there is something I need to tell you.

Mary: Tell me!

i) Peter: Mary, what are you reading **about**?

Mary: I am reading *about* the difference between "then" and "than".

j) Peter: **How** are you today?

Mary: I am very happy.

Chapter 9

Ex. 1:

THE DAUGHTER. Do nothing of the /sort, \mother. The \vee idea!

THE MOTHER. Please \allow me, \Clara. Have you any /pennies?

THE DAUGHTER. *No. I've nothing smaller than* *sixpence.*

THE FLOWER GIRL [hopefully] I can give you change for a /tanner, kind \lady.

THE MOTHER [to Clara] \Give it to me. [Clara parts reluctantly]. \Now [to the girl] This is for your \flowers.

THE FLOWER GIRL. Thank you /kindly, \lady.

THE DAUGHTER. Make her give you the \change. These things are only a \penny a bunch.

THE MOTHER. Do hold your \tongue, \Clara. [To the girl]. You can keep the \change.

THE FLOWER GIRL. /Oh, /thank you, \lady.

THE MOTHER. Now tell /me how you know that young gentleman's \name.

THE FLOWER GIRL. $\$ *I didn't*.

THE MOTHER. I heard you \call him by it. Don't try to \deceive me.

THE FLOWER GIRL [protesting] Who's trying to \deceive you? I called him /Freddy or \Charlie same as you might /yourself if you was talking to a /stranger and wished to be \pleasant.

THE DAUGHTER. Sixpence thrown \away! /Really,/ mamma, you might have spared Freddy \that.

(G. B. Shaw: Pygmalion, Act 1)

Ex. 2:

- *a)* I \could not agree with you \more.
- b) \Don't ask \me!
- c) I \ask you!
- d) Would you be\lieve it?
- e) I wouldn't \bet on it.
- f) Don't blame \me.
- g) I don't \blame you.
- *h*) Break a /leg!
- i) /Let it \go.
- j) Less is \more.
- k) What a /life!
- l) If looks could /kill...
- m) Good /Lord!
- n) If you \don't \mind.
- o) Don't mind \me.

- p) I wouldn't /mind...
- q) That's $\$ all I need.
- r) It is the same old \story.

Chapter 11

Ex. 1:

John is a student of graphig design with blag mane and clef0 chin. He received a givd voucher for a day in a training combad zone. John wante0 to prove he waz not the youn0 kid anymore, but a sharb nail. He took his modern gaz vehicle and with gread zeal wrapped a tighd bandage around his lef0 knee and when he arrived at the trainin0 centre, he closely studied the basig guidelines written in broat terms and identified his close kin in case of an acud disease. He greeted his fellow fighters with a slighd nod and John saw they were a violend mob. He also heard a maliciouz rumour that mobsters had killed all intelligend life in the near surroundings. John managed to make some brillian0 catches at first, but shortly after he saw he was not a goot fit for such sport. Suddenly he fell on the ground and could not feel his hart palate. He closed the deadbold log with a key and crawled to the neares0 cam0 bed and with a renewet focus called his best friend for help. After the figd he made the gread resolution to never fighd again and celebrated the survival of hard times with a large pizza, chee0 sandwich and sweed grapes. With a renewed focus he promised to improve his graphig design skills.

Ex. 2:

- a) Absence makes the heart grow fonder.
- b) There's no accounting for 'taste.
- c) Did she leave? Like bat out of 'hell.
- d) The battle lines are 'drawn.
- e) Beauty is only skin 'deep.
- f) It is the best thing since sliced 'bread.
- g) All bets are 'off.
- h) A bird in the hand is worth two in the 'bush.
- i) Birds of 'feather flock to 'gether.
- j) Charity begins at 'home.
- k) He who laughs last laughs the longest.
- 1) Look before you 'leap.

- m) The left hand doesn't know what the right hand's 'doing.
- n) You can't make an omelette without breaking 'eggs.
- o) Rome wasn't built in a 'day.

Ex. 3:

linking /r/: star array, teacher education, her eyes, Centre Alpha,

intrusive /r/: armada absence, alpha and omega, America in close up, banana island, antenna effectivity, charisma etymology, Commedia Americana, Encyclopaedia universalis, Delta airlines

Ex. 4:

- cam'paign 'campaign manager
- a'ward 'award ceremony
- de'sign 'design consultant
- suc'cess 'success story
- de gree degree angle
- sup'ply 'supply chain
- ap'peal 'appeal procedure
- ac'count 'account manager
- de'fence 'defence policy
- re'turn 'return ticket
- po'lice 'police officer
- con'trol 'control panel
- re'port 'report writer
- ho'tel 'hotel restaurant
- ap'pearance 'appearance money

References

Baker, A. 2007. *Sheep or Sheep: An Intermediate Pronunciation Course.* 3rd Edition. Cambridge: Cambridge University Press. 238 s. ISBN 978-0521606738.

Baker, A. 2007. *Tree or Three? An Elementary Pronunciation Course.* 2nd Edition. Cambridge: Cambridge University Press. 136 p. ISBN 978-0521685276.

Hancock, M., Donna, S. 2012. *English Pronunciation in Use with Answers. Intermediate.* Cambridge: Cambridge University Press, 208 p. ISBN 978-0521185134.

Dalton, C., Seildhofer, B. 1994. *Pronunciation*. Oxford: Oxford University Press. 194 p. ISBN 9780194371971.

Hewings, M. 2007. *English Pronunciation In Use Advanced Book with Answers*. Cambridge: Cambridge University Press. 192 p. ISBN 978-0521693769.

Jones, D. 1993. *An Outline of English Phonetics*. Cambridge: Cambridge University Press. ISBN 9780521290418.

Jones, D. 2011. *Cambridge English Pronouncing Dictionary*. Cambridge: Cambridge University Press. 614 p. ISBN 978-0521152532.

Marks, J. 2007. *English Pronunciation in Use Elementary Book With Answers*. Cambridge: Cambridge University Press.166 p. ISBN 978-0521693738.

Kelly, G. 2001. *How to Teach Pronunciation*. Pearson Education ESL. 160 p. ISBN 978-0582429758.

O'Grady. W. et al. 2001. *Contemporary Linguistics*. Pearson Education Limited. 776 p. ISBN 9780582246911.

Oxford Advanced Learner's Dictionary. 2004. Oxford: Oxford University Press. 1426 p. ISBN 9780194315388.

Oxford Collocations Dictionary for Students of English. 2009. Oxford: Oxford University Press. 946 p. ISBN 978-0-19-432538-7.

Oxford Idioms. Dictionary for Learners of English. 2006. Oxford: Oxford University Press. 470 p. ISBN 978-0-19-431723-8.

Pavlík, R. 2000. *Phonetics and Phonology of English. A Theoretical Introduction*. Bratislava: Pedagogická fakulta Univerzity Komenského, 300 p. ISBN 80-88868-67-X.

Roach, P. 2009. *English Phonetics and Phonology. A Practical Course*. Cambridge: Cambridge University Press. 242 p. ISBN 978-0521717403.

Roach, P. Glossary. Available online. http://www.peterroach.net/glossary.html

Vaughan-Rees, M. 2002. Test Your Pronunciation. Longman. 98 p. ISBN 9780582469044.

Waters, F. 2000. *Tongue Twisters, Limericks and Humorous Verse*. Pearson Education Limited. ISBN 978-058242384.

Appendices

Appendix 1 The International Phonetic Alphabet

Appendix 2 English Phonetic Alphabet with examples, simplified

Appendix 3 Articulatory organs

Appendix 4 Vowel diagrams

Appendix 5 Diphthong diagrams

Appendix 6 Classification of the English consonants

The International Phonetic Alphabet (source: International Phonetic Association)

	Bila	ibial	Labio	dental	Den	tal	Alve	olar	Posta	iveolar	Retr	oflex	Pal	latai	V	elar	Uv	ular	Phary	ngeal	Gio	stal
Plosive	p	b				anana arki	t	d			t	d	С	Ŧ	k	g	q	G		10.	3	
Nasal		m		m				n				η		n		ŋ		N	CNC SON	Buris		
Trill		В						r								- 53		R				
Tap or Flap				V				ſ				τ			255							
Fricative	φ	β	f	v	θ	ð	S	Z	1	3	S	Z,	ç	j	X	Y	χ	R	ħ	ς	h	ĥ
Lateral fricative	New York		P.C.07.20				ł	ß									-20		nomode	ession.		
Approximant				υ				I				Į.		j		щ					9.	
Lateral approximant								1				l		λ		L			97,00	200		
Where sym	bols a	ppear	in pai	rs, the	one to	the :	right	repre	sents a	voiced	cons	sonant	. Sha	ded a	reas d	enote	articu	lation	s judge	d imp	ossible	e.

Central Back Voiced implosives Ejectives ш•u O Bilabial Bilabial Examples: ΙY Dental/alveolar Bitabial Close-mid (Post)alveolar Palatal Dental/alveoiar k' g Palatoalveolar Velar Velar G Open-mid ε Uvular Alveolar fricative Alveolar lateral æ OTHER SYMBOLS a GE Open C Z Alveolo-palatal fricatives M Voiceless labiai-velar fricative Where symbols appear in pairs, the one to the right represents a rounded vowel. J Voiced alveolar lateral flap Voiced labial-velar approximant Voiced labial-palatel approximent SUPRASEGMENTALS Voiceless epiglottal fricative Primary stress Affricates and double articulations £ Secondary stress Voiced epigiottal fricative can be represented by two symbols founa ti [ən joined by a tie bar if necessary. Epiglottal plosive e: Long e' DIACRITICS Diacritics may be placed above a symbol with a descender, e.g. $\mathring{\mathbf{I}}_{\mathbf{I}}$ Half-long Extra-short Minor (foot) group Major (intonation) group Syllable break Ji.ækt

									-	
0	Voiceless	ņ	ģ		Breathy voiced	þ	a		Dectal	ţ₫
~	Voiced	Ş	ţ	~	Creaky voiced	þ	ą	u	Apical	ţ₫
h	Aspirated	th	d^h	-	Linguolabial	ţ	₫	a	Laminal	ţ₫
	More rounded	3		w	Labialized	tw	d^{w}	~	Nasalized	ẽ
,	Less rounded	ç		j	Palatalized	t ^j	$\mathbf{d}^{\mathbf{j}}$	n	Nasal release	dn
•	Advanced	ų		Y	Velarized	-	$\mathbf{d}^{\mathbf{Y}}$	1	Lateral release	\mathbf{d}^{l}
_	Retracted	e		٢	Pharyngealized	ts	ď٤	ר	No audible release	ď
••	Centralized	ë		~	Velarized or pha	ryngeal	ized 1	,		
×	Mid-centralized	ě			Raised	ę	(,I	= 10	oiced alveolar fricati	ive)
	Syllabic	ņ		т	Lowered	ę	<u>(</u>	} = w	niced bilebial approx	cimant)
	Non-syllabic	ĕ		4	Advanced Tongs	e Root	ę	;		
ı	Rhoticity	ð	æ	<u>+</u>	Retracted Tongu	e Root	ę	;		

	 Linking 	(absence of	a break)
ı	TONES AND		NTS TOUR
é∘	T Extra	ě or A	Rising
é	High	ê۷	Falling
ē	→ Mid	ě 1	High rising
è	4 Low	ě 1	Low
è	☐ Extra	ě 1	Rising- falling
Ţ	Downstep	≯ G	obat rise
1	Upstep	🦙 GI	obai fall

Appendix 2 International Phonetic Alphabet (simplified, based on bbc.com)

i:	I	ช	u:	е
fleece	bid	foot	goose	bed
sea	hymn	put	two	head
machine	minute	good	blue	many
Э	3:	æ	a	ɔ :
about	stir	trap	lot	thought
common	learn	stamp	odd	north
butter	refer	bad	wash	war
a:	Λ	ΙĐ	еі	ชอ
father	strut	near	face	tour
start	love	here	day	jury
hard	blood	weary	break	cure
IC	อช	aı	ลช	еə
choice	goat	price	mouth	square
boy	show	high	now	fair
boiler	no	try	fowl	various
р	b	t	d	t∫
pen	back	tea	day	church
сору	baby	tight	ladder	match
happen	job	button	odd	nature
dз	k	g	f	V
judge	key	get	coffee	view
age	clock	giggle	rough	heavy
soldier	school	ghost	photo	move
θ	ð	S	Z	ſ
thing	this	soon	zero	ship
author	other	cease	music	sure
path	smooth	sister	roses	national
3	m	n	ŋ	h
pleasure	more	nice	ring	hot
leisure	hammer	know	anger	whole
vision	sum	funny	thanks	ahead
•		sun	•	
l	r	W	j	primary stress symbol
light	right	wet	yet	*
valley	wrong	one	use	secondary stress
feel	sorry	when	beauty	symbol
	arrange	queen	few	syllable division
				symbol

Articulatory organs (Roach 2009)

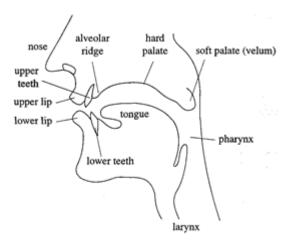


Fig. 1 The articulators

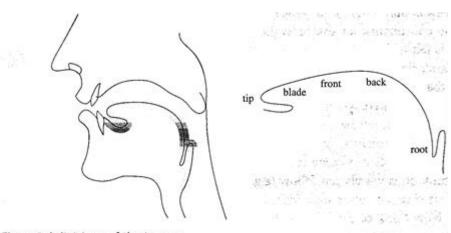


Fig. 2 Subdivisions of the tongue

Vowel diagrams (Roach, 2009):

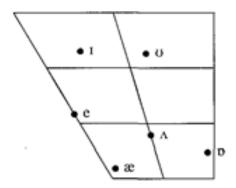


Fig. 5 English short vowels

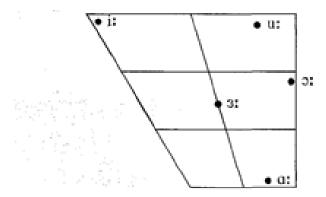


Fig. 6 English long vowels

Diphthong diagrams (Roach, 2009)

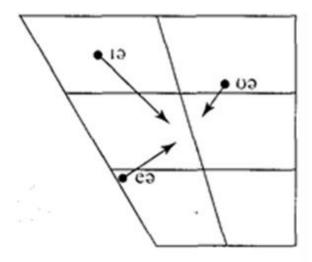


Fig. 8 Centring diphthongs

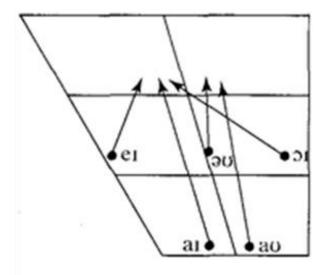


Fig. 9 Closing diphthongs

Classification of the English consonants according to the manner and place of articulation (Roach, 2009)

		PLACE OF	PLACE OF ARTICULATION						
		Bilabial	Labiodental	Dental	Alveolar	Post-alveolar	Palatal	Velar	Glottal
NOI	Plosive	p p			t d		16.	k g	
TAJU	Fricative		۰ ا	θЭ	s z	Γ3			ч
ואדוכ	Affricate					tf d3			
A 40	Nasal	E			, G			ŋ	-3.V
NNEB	Lateral approximant				_				ag second
ΙΑΜ	Approximant	*				L	्रेत		